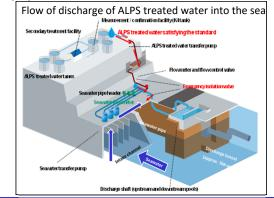
# Outline of Decommissioning, Contaminated Water and Treated Water Management Secretariat of the Team for Countermeasures for Decommissioning, Contaminated Water and Treated Water Management

### Main decommissioning work and steps Fuel removal from the spent fuel pool was completed in December 2014 at Unit 4 and on February 28, 2021 at Unit 3. Work continues sequentially toward the start of fuel removal from Units 1 and 2 and debris (Note 1) retrieval from Units 1-3. (Note 1) Fuel assemblies having melted through in the accident with nearby metal materials etc. <Milestones in the Mid- and Long-Term Roadmap> Completion of fuel remova Within 2031 Unit 1 Start of fuel removal FY2027 - FY2028 FY2024 - FY2026 Units 3 and 4 Unit 2 Start of fuel removal Units 1 and 2 ongoing basis. $\nabla$ Storage/ **Fuel Removal** Rubble removal etc First unit Start of fuel debris retrieval **Fuel removal** Transportation from SFP Unit 2 Within 2021 \* Due to the spread of COVID-19, w have revised the plan to start from Unit 2 Units 1 and 3 the second half of fiscal 2023 to improve safety and reliability. $\nabla$ $\nabla$ **Fuel Debris** Fuel debris Understanding the situation inside the Storage/ Retrieval PCV/Consideration of retrieval methods Transportation Design and manufacturing Dismantling Scenario development & Dismantling technology consideration of devices/equipment Facilities

### Measures for treated water

## Handling of ALPS treated water

Regarding the discharge of ALPS treated water into the sea, TEPCO must comply with regulatory and other safety standards to safeguard the public, the surrounding environment and agricultural, forestry and fishery products. To minimize adverse impacts on reputation, monitoring will be further enhanced and objectivity and transparency ensured by engaging with third-party experts and having safety checked by the IAEA. Moreover, accurate information will be disseminated with full transparency on an



### Contaminated water management - triple-pronged efforts -

(1) Efforts to promote contaminated water management based on the three basic policies 1 "Remove" the source of water contamination 2 "Redirect" fresh water from contaminated areas

### ③ "Retain" contaminated water from leakage

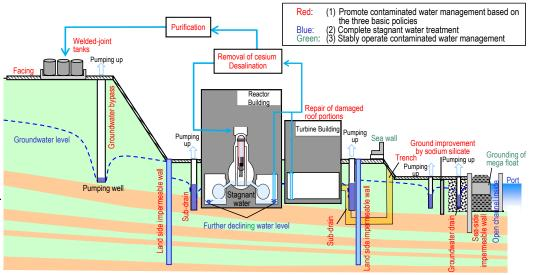
- Strontium-reduced water from other equipment is being re-treated in the Advanced Liquid Processing System (ALPS: multi-nuclide removal equipment) and stored in welded-joint tanks.
- Multi-layered contaminated water management measures, including land-side impermeable walls and sub-drains, have stabilized the groundwater at a low level and the increased contaminated water generated during rainfall is being suppressed by repairing damaged portions of building roofs facing onsite. Through these measures, the generation of contaminated water was reduced from approx. 540 m<sup>3</sup>/day (in May 2014) to approx. 90 m<sup>3</sup>/day (in FY2022).
- Measures continue to further suppress the generation of contaminated water to 100 m<sup>3/</sup>day or less within 2025.

## (2) Efforts to complete stagnant water treatment

- To reduce the stagnant water levels in buildings as planned, work to install additional stagnant water transfer equipment is underway.
- In 2020, treatment of stagnant water in buildings was completed, except for the Unit 1-3 Reactor Buildings, Process Main Building and High-Temperature Incinerator Building.
- While assessing the dust impact, measures to reduce the stagnant water level were implemented. In March 2023, the target water level in each building was achieved. For the Units 1-3 Reactor Buildings, "reducing stagnant water in the Reactor Buildings to about half the amount at the end of 2020 during the period FY2022-2024" was achieved.
- For zeolite sandbags on the basement floors of the Process Main Building and High-Temperature Incinerator Building, measures to reduce the radiation dose are being examined with stabilization in mind.

### (3) Efforts to stably operate contaminated water management

 Various measures were carried out to prepare for tsunamis. As countermeasures for heavy rain, sandbags are being installed to suppress direct inflow into buildings while work to close openings in buildings and install sea walls to enhance drainage channels and other measures are being implemented as planned.



### Progress Status and Future Challenges of the Mid-and-Long-Term Roadmap toward Decommissioning of TEPCO Holdings Fukushima Daiichi Nuclear Power Station (Outline)

# **Progress status**

The temperatures of the Reactor and the Primary Containment Vessel of Units 1-3 have been maintained stable. There was no significant change in the concentration of radioactive materials newly released from Reactor Buildings into the air. It was concluded that the comprehensive cold shutdown condition had been maintained.

### Review of discharge of ALPS treated water into the sea

In the sea area monitoring conducted by the national government, Fukushima Prefecture and TEPCO after the discharge of ALPS treated water into the sea (third discharge), no abnormality was detected. Moreover, for the Discharge Facility, an inspection was conducted to confirm no abnormality.

To validate the oceanic dispersion simulation used to assess the radiation environmental impact, the tritium dispersion calculation and seawater monitoring data during the 1st discharge period were compared. Assessment continues for the 2nd and 3rd discharge period for validation.

For the subsequent discharge volume of ALPS treated water, transportation to Tank Group B of the Measurement/ Confirmation Facility was completed on December 11. Following the circulation and stirring operation and once compliance with the discharge requirement has been confirmed, the 4th discharge will commence from late February 2024 onward.

### Unit 1 PCV internal investigation (aerial survey)

Toward fuel debris retrieval, in addition to information on the basement floor, the status of the entire PCV needs to be determined. Accordingly, an aerial survey will be conducted within this fiscal year mainly for the 1st floor area.

This survey, to be conducted within the dark and confined space inside the PCV, will use a small drone and snake-type robot.

The investigation will be conducted not only outside the pedestal but also around the bottom of the Reactor Pressure Vessel (RPV) inside the pedestal. The investigative results will be utilized to examine fuel debris retrieval methods and for future PCV and RPV internal investigations.



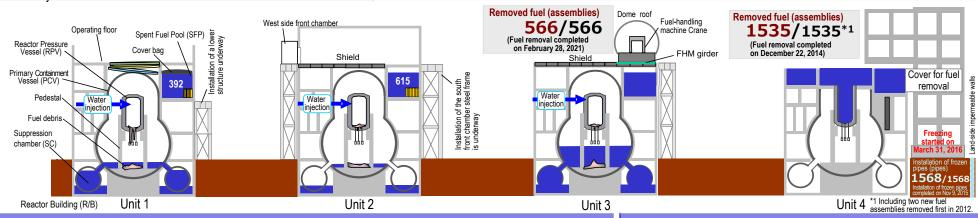
Size: approx. 19×18×5 [cm] Weight: 185 [g] (including battery)

< Small drone >



Size: approx. 300×18×17 [cm] Weight: approx. 25 [kg]

< Snake-type robot >



### Unit 2 Preparation status for trial retrieval

In the mockup facility in Naraha Town, based on the test status, efforts to resolve issues like improving work efficiency and increasing accuracy are being made so that the approx. robot arm can be used on the site. At present, tests for building access routes are underway.

On site, before removing deposits inside the X-6 penetration, from which the robot arm would be inserted into the PCV, installation of the deposit removal equipment was completed on December 14. Subsequently, installation of the spray equipment to X-53 penetration is underway.

Based on the status of deposit removal inside X-6 penetration and the test for the robot arm, which is to commence from early January, the process will be refined to ensure safe and careful trial retrieval.



### Unit 3 Commencement of stagnant gas purge in S/C

In the Unit 3 Suppression Chamber (S/C), it is assumed that in addition to stagnant gas generated at the time of the accident, hydrogen gas generated by water radiolysis remains. To reduce any risk possibly leading to hydrogen combustion, stagnant gas inside the S/C will be purged.

Before the purge, gas was sampled via gas purge equipment and analyzed. Although krypton was detected, the exposure impact assessment on the site boundaries revealed that the risk of radiation exposure to the surrounding public would be minimal.

Based on this result, to confirm the impact on parameters of the Primary Containment Vessel (PCV), a small-scale purge commenced from December 19. While monitoring PCV parameters, no significant variation was detected. Work continues with safety first.

< Transportation of deposit removal equipment >

# Major initiatives – Locations on site

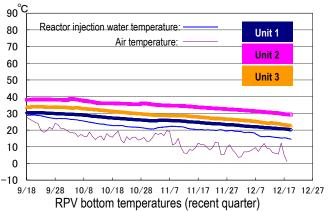


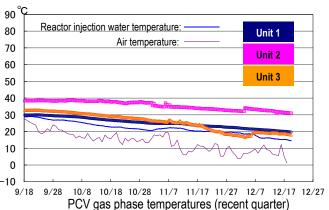
Provided by Japan Space Imaging Corp., photo taken on April 8, 2021 Product (C) [2020] DigitalGlobe, Inc., a Maxar company

## I. Confirmation of the reactor conditions

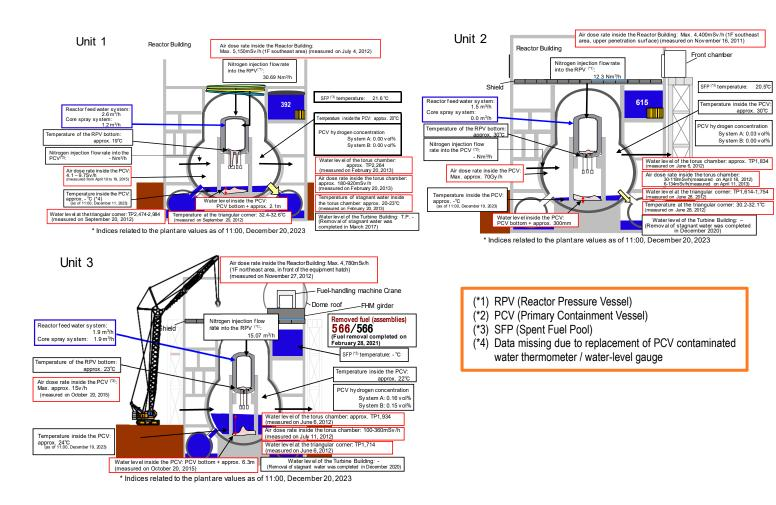
## Temperatures inside the reactors

Through continuous reactor cooling by water injection, the temperatures of the Reactor Pressure Vessel (RPV) bottom and the Primary Containment Vessel (PCV) gas phase were maintained as shown below for recent, though it varied depending on the unit and location of the thermometer.





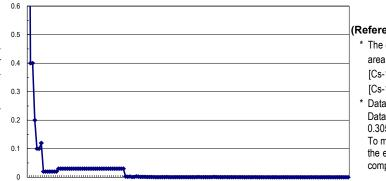
\*1 The trend graphs show part of the temperature data measured at multiple points. \*2 A part of data could not be measured due to maintenance and inspection of the facility and other work.



## Release of radioactive materials from the Reactor Buildings

As of November 2023, the concentration of radioactive materials newly released from Reactor Building Units 1-4 into the air and measured at the site boundary was evaluated at approx.  $1.8 \times 10^{-12}$  Bg/cm<sup>3</sup> and  $2.0 \times 10^{-12}$  Bg/cm<sup>3</sup> for Cs-134 and -137 respectively, while the radiation exposure dose due to the release of radioactive materials there was less than 0.00004 mSv/year.

### Annual radiation dose at site boundaries by radioactive materials (cesium) released from Reactor Building Units 1-4



2011 2012 2013 2014 2015 2016 2017 2018 2019 2020 2021 2022 2023

- Note 1: Different formulas and coefficients were used to evaluate the radiation dose in the facility operation plan and monthly report. The evaluation methods were integrated in September 2012. As the fuel removal from the spent fuel pool (SFP) commenced for Unit 4, the radiation exposure dose from Unit 4 was added to the items subject to evaluation since November 2013. The evaluation has been changed to a method considering the values of continuous dust monitors since FY2015, with data to be evaluated monthly and announced the following month.
- Note 2: Radiation dose was calculated using the evaluation values of release amount from Units 1-4 and Units 5 and 6. The radiation dose of Unit 5 and 6 was evaluated based on expected release amount during operation until September 2019 but the evaluation method was reviewed and changed to calculate based on the actual measurement results of Units 5 and 6 from October.

## Other indices

There was no significant change in indices, including the pressure in the PCV and the PCV radioactivity density (Xe-135) for monitoring criticality, nor was any anomaly in the cold shutdown condition or criticality sign detected. Based on the above, it was confirmed that the comprehensive cold shutdown condition had been maintained and the reactors remained in a stabilized condition.

## II. Progress status by each plan

## Measures for contaminated water and treated water

- Status of contaminated water generated
- · Multi-layered measures, including pumping up by sub-drains and land-side impermeable walls, which were buildinas.
- After implementing "redirecting" measures (groundwater bypass, sub-drains, land-side impermeable walls and others) water generated within FY2022 declined to approx. 90 m<sup>3</sup>/day.
- Measures will continue to further reduce the amount of contaminated water generated.

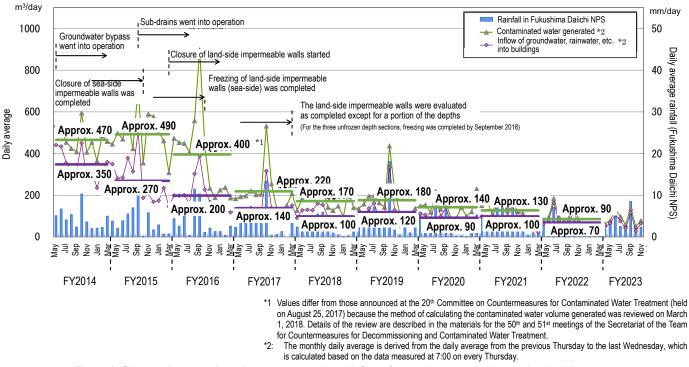


Figure 1: Changes in contaminated water generated and inflow of groundwater and rainwater into buildings

### (Reference)

\* The concentration limit of radioactive materials in the air outside the surrounding monitoring

- [Cs-134]: 2 x 10<sup>-5</sup> Bq/cm<sup>3Marc</sup>
- [Cs-137]: 3 x 10-5 Bq/cm3
- Data of Monitoring Posts (MP1-MP8).
- Data of Monitoring Posts (MPs) measuring the air dose rate around the site boundary showed 0.305 -1.015 uSv/h (November 29 - December 19 2023).
- To measure the variation in the air dose rate of MP2-MP8 more accurately, work to improve the environment (trimming trees, removing surface soil and shielding around the MPs) was completed.

implemented to control the continued generation of contaminated water, suppressed the groundwater inflow into

and rainwater prevention measures, including repairing damaged portions of building roofs and due to less rainfall than in previous normal years without concentrated heavy rain of 100 mm/day or more, the amount of contaminated

Operation of the Water-Treatment Facility special for Sub-drain & Groundwater drains  $\geq$ 

• At the Water-Treatment Facility Special for Sub-drain & Groundwater drains, release started from September 14, 2015 and up until December 10, 2023, 2,338 release operations had been conducted. The water quality of all temporary storage tanks satisfied the operational target.

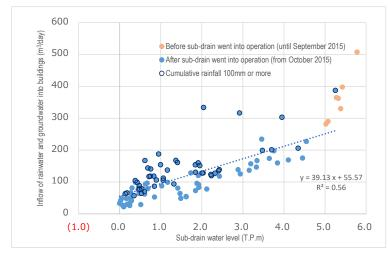
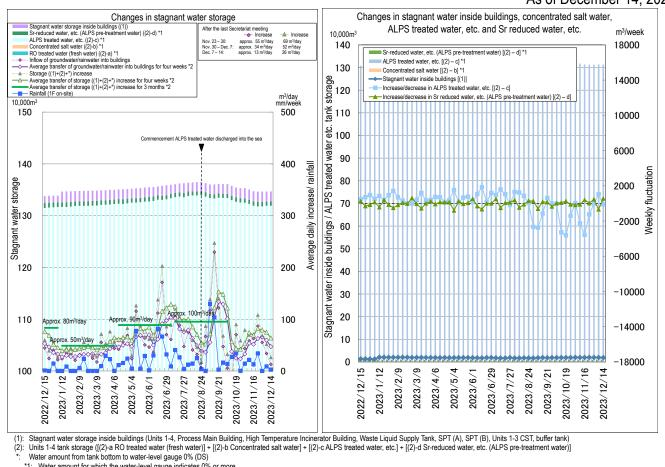


Figure 2: Correlation between inflow such as groundwater and rainwater into buildings and the water level of Units 1-4 sub-drains

- $\geq$ Implementation status of facing
- Facing is a measure that involves asphalting the on-site surface to reduce the radiation dose, prevent rainwater infiltrating the ground and reduce the amount of underground water flowing into buildings. As of the end of November 2023, 95% of the planned area (1,450,000 m<sup>2</sup> on site) had been completed. For the area inside the land-side impermeable walls, implementation proceeds appropriately after constructing a yard from implementable zones that leave the decommissioning work unaffected. As of the end of November 2023, 40% of the planned area (60,000 m<sup>2</sup>) had been completed.
- Status of the groundwater level around buildings  $\geq$
- The groundwater level in the area inside the land-side impermeable walls has been declining each year due to the land-side impermeable walls and the decline in the set water level of the sub-drains. On the mountain side, the average difference between the inside and outside has remained at 4-5 m. The water level in the bank area has also remained low (T.P. 1.4 m) relative to the ground surface (T.P. 2.5 m).
- As the set water level of the sub-drains declined slightly (T.P. -0.55  $\Rightarrow$  -0.65 m) and others in FY2021, the aroundwater level on the sea side of the Unit 1-4 buildings remained low (except during heavy rainfall) compared to the T.P. 2.5 m area.
- Operation of the multi-nuclide removal equipment and other water-treatment facilities  $\geq$
- Regarding the multi-nuclide removal equipment (existing), hot tests using radioactive water had been conducted (System A: from March 30, 2013, System B: from June 13, 2013, System C: from September 27, 2013). On March 23, 2022, a pre-service inspection certificate was granted by the Nuclear Regulation Authority (NRA) and the entire pre-service inspection was completed. For the multi-nuclide removal equipment (additional), a pre-service inspection certificate was granted by the NRA on October 12, 2017. Regarding the multi-nuclide removal equipment (high-performance), hot tests using radioactive water had been conducted from October 18, 2014. On March 2, 2023, a pre-service inspection certificate was granted by the NRA and the entire pre-service inspection was completed.
- Treatment measures comprising the removal of strontium by cesium-adsorption apparatus (KURION), the secondary cesium-adsorption apparatus (SARRY) and the third cesium-adsorption apparatus (SARRY II) continued. Up until December 14, 2023, approx. 740,000 m<sup>3</sup> had been treated.
- Risk reduction of strontium-reduced water  $\geq$
- To reduce the risks of strontium-reduced water, treatment using existing, additional and high-performance multinuclide removal equipment is underway. Up until December 14, 2023, approx. 907,000 m<sup>3</sup> had been treated.

- $\geq$ Storage status of contaminated water and amount of ALPS treated water, etc. stored in tanks
- The amount of ALPS treated water, etc. was approx. 1,316,154 m<sup>3</sup> as of December 14, 2023.
- The amount of ALPS treated water discharged into the sea was approx. 23,353 m<sup>3</sup> as of December 20, 2023.



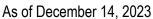
\*1: Water amount for which the water-level gauge indicates 0% or more \*2: Calculated in the method of contaminated water generated [(Inflow of groundwater/rainwater into buildings) + (other transfer) + (chemical injection into ALPS)], amount of ALPS treated water discharged water not taken into account.

Figure 3: Status of stagnant water storage

## Status of discharge of ALPS treated water

Measurement Object	Requirement and operation target	Measurement results	Satisfaction of requirement
[TEPCO] Tritium concentration in seawater (sea area monitoring at 10 points within 3 km from the Power Station)	<ul> <li>Discharge suspension level: 700 Bq/L or less</li> <li>Investigation level: 350 Bq/L or less</li> </ul>	• 700 Bq/L or less • 350 Bq/L or less	00
[Ministry of the Environment] Tritium concentration in seawater (11 points off the coast of Fukushima Prefecture)	<ul> <li>National safety requirement: 60,000 Bq/L</li> <li>WHO drinking water guidelines: 10,000 Bq/L</li> </ul>	<ul> <li>Below the lower detection limit (less than 7 - 9 Bq/L)</li> </ul>	00
[Fisheries Agency] Tritium concentration in marine products (flounder and others)	-	<ul> <li>Below the lower detection limit (less than 8.7 Bq/kg)</li> </ul>	00
[Fukushima Prefecture] Tritium concentration in seawater (9 points off the coast of Fukushima Prefecture)	<ul> <li>National safety requirement: 60,000 Bq/L</li> <li>WHO drinking water guidelines: 10,000 Bq/L</li> </ul>	<ul> <li>Below the lower detection limit (less than 4.3 - 5.1 Bq/L)</li> </ul>	00

- From November 2 to 20, 2023, the third discharge of ALPS treated water into the sea in FY2023 was conducted.
- Regarding Tank Group A discharged, the concentration of the 29 types of radionuclides (excluding tritium) within the measurement and assessment scope was 0.25 in terms of the sum of the ratios to regulatory concentrations and satisfied the national government's requirement of less than 1. The concentration of tritium was 130,000 Bq/L. Regarding 39 nuclides for which no significant existence was voluntarily confirmed, the absence of any significant presence was confirmed and the water quality satisfied the requirements of national government and Fukushima prefecture. The water temperature was almost equivalent to the air temperature and after approx. 740x dilution, the



same as the seawater used for dilution (different from the warm water discharged from the power plant).

- The third amount discharged was 7,753 m<sup>3</sup> and the total amount of tritium was approx. 1.0 trillion Bq.
- Analysis before the discharge showed a tritium concentration in the water of the upstream seawater pipe of the discharge shaft (upstream pool) below 1,500 Bg/L as of November 1 and therefore there was no problem. (During discharge, daily checks are performed to ascertain that the calculated value and actual concentrations are at the same level and less than 1,500 Bg/L\*.)

\* 1,500 Bg/L: The value stipulated by the national government, which is 1/40 of the legal requirement (60,000 Bg/L) and approx. 1/7 of WHO drinking water guidelines (10,000 Bg/L).

Basic Policy on handling ALPS treated Water (refer to page 9)

https://www.meti.go.jp/english/earthquake/nuclear/decommissioning/pdf/bp\_alps.pdf

- Regarding the status of sea area monitoring on handling ALPS treated water, more measurement points for seawater and fish were established near the power station and off the coast of Fukushima Prefecture and measurements of tritium and lodine-129 of seaweed near the power station were added from April 20, 2022. As of December 20, 2023, no significant variation was detected.
- Regarding sea area monitoring conducted by TEPCO at ten points within 3 km from the power station, quick measurements taken of the tritium concentration in the seawater sampled on December 18 showed concentrations of 16 Bg/L at the nearest point (approx. 200m) from the discharge outlet and under the detection limit (less than 5.7 - 6.8 Bg/L) at other points, which was below the TEPCO operation indices of 700 Bg/L (discharge suspension level) and 350 Bg/L (investigation level).
- The quick measurement results obtained by each organization are as follows:

Ministry of the Environment: MOE Japan is to analyze tritium concentrations on a weekly basis to compile a flash report, alongside v ray nuclides (Cesium-137 and others), for the time being. The analytical results (obtained via guick measurements) for seawater sampled on December 5 and 8 at 11 points off the coast of Fukushima Prefecture showed tritium concentrations below the lower detection limit (less than 7 - 9 Bg/L) at all sampling points, which would have no adverse impact on human health and the environment.

Fisheries Agency: Immediately after discharge, analysis is conducted daily as far as possible (including Saturdays and Sundays) for about one month. Quick analytical results for tritium in flounder sampled on November 30 showed tritium concentrations below the lower detection limit (approx. less than 8.7 Bq/kg) in all samples.

Fukushima Prefecture: Quick analysis of tritium concentration is conducted monthly and as required. On December 15, tritium concentrations in seawater at nine sampling points off the coast of Fukushima Prefecture below the lower detection limit were recorded (less than 4.3 - 5.1 Bg/L) at all sampling points, which would have no adverse impact on human health and the environment.

- Exposure dose evaluation of the worker who suffered with the bodily contamination during work on  $\geq$ ocean pipes of additional ALPS
- On October 25, during work to clean pipes of the additional multi-nuclide removal equipment, bodily contamination of workers occurred due to splashing of the waste cleaning liquid. Two workers (A and B) who could not be decontaminated below the controlled area exit requirement (4 Bg/cm<sup>2</sup>), were transported to a medical institute and discharged from the institute on October 28.
- For both two workers, the effective dose and equivalent skin dose were evaluated and the results showed that in both cases, the effective dose during the work did not exceed :5 mSv and the yearly limit of equivalent skin dose, 500mSv, respectively. Moreover, no physical problems or abnormality on the contaminated skin part were detected.
- Progress of the rearing test of marine organisms in the Fukushima Daiichi Nuclear Power Station
- To eliminate concerns and reassure the public, a rearing test for marine organisms (flounder and abalones) in seawater with ALPS treated water added and normal seawater for comparison is underway.
- Regarding the flounder test, on September 5, 2023, in the series 4 tank (ALPS treated water diluted with seawater). one flounder died. Since September 6, no further death or abnormality was detected (as of December 14).
- For abalones, since the test started on October 25, 2022, approx. 40% had survived (38% in normal seawater and 40% in ALPS treated water diluted with seawater) (as of December 14).
- The Organically-Bonded Tritium (OBT) uptake test for flounder (tritium concentration of less than 1500 Bq/L) is

considered as reaching equilibrium.

- Rearing of flounder and others in diluted ALPS treated water (less than 1.500 Bg/L) will continue.
- The OBT concentration test on flounder (less than 1,500 Bg/L) will continue. The OBT discharge test will be conducted after preparation is completed.
- The scope of rearing tests using diluted ALPS treated water from January 2024 will be as follows: continue and disclosure during visit will continue.
- Disclosure of marine organisms rearing tests will be amended as follows: being reared and the survival rate will be disclosed when many deaths occur after December 29, 2023.

## Fuel removal from the spent fuel pools

Work to help remove spent fuel from the pool is progressing steadily while ensuring seismic capacity and safety.

- Main work to remove spent fuel at Unit 1
- measured on November 29 and hot spots were detected.
- Due to concerns about the exposure impact on workers during installation of the Unit 1 large cover, measures to reduce dose by decontamination and shielding are being examined.
- Work will proceed with safety first to avoid any impact on the surrounding environment and workers.
- Main work to remove spent fuel at Unit 2
- Inside the building, decontamination to reduce the dose on the operating floor was completed and work to install shielding was also completed on December 4.
- Outside the building, on the Reactor Building south side, installation of concrete floor of the gantry was completed and was completed.
- Cause and countermeasures for bodily contamination during work to improve Unit 2 operating floor environment
- On December 11, in the front room of the gantry on the Unit 2 Reactor Building west side, contamination was detected in the nasal smear of a cooperating company worker who was decontaminating foreign materials entering prevention fences for the spent fuel pool after removal ( $\beta$ -ray: approx. 1,000 cpm and  $\alpha$ -ray: 0 cpm) and there was a possibility of internal intake.
- Following decontamination of the face, the exit requirement (other than  $\alpha$ : 4 Bq/cm<sup>2</sup> and  $\alpha$ : 0.4 Bq/cm<sup>2</sup>) was then satisfied and the worker exited the controlled area. An emergency room doctor in the access control building diagnosed no abnormality in the physical condition of the worker.
- For the worker, the committed effective dose was evaluated and the preliminary result was 0.38 mSv (record level was less than 2 mSv). The committed effective dose will be confirmed based on the bioassay result.
- The bodily contamination was considered attributable to removing the full-face mask without sufficiently loosening the band, hands/fingers or the chin part of the full-face mask where remaining contamination on the external side came into contact with the face and was therefore transmitted.
- to prevent face contamination when taking off the full-face mask, a reminder to fully loosen the band while doing so was also reiterated to TEPCO employees and affiliated companies. In addition, in the "Full-face Mask and Others Wearing Test" conducted from this fiscal year for all workers (including TEPCO employees) who wear the full-face mask and others, education will be provided using the educational material from January 2024.

Rearing tests of flounder using seawater of less than 1500 Bg/L and normal seawater will continue. For flounder of around 30 Bg/L and abalones and others of less than 1500 Bg/L, initially planned tests were completed. Rearing will

Web monitoring (via YouTube) of the rearing pools by camera will continue and the rearing diary will be updated once or twice weekly from January 4, 2024 onward. The collected results of survival marine products which are currently

Before drilling for anchors on the south-side external walls of the Unit 1 Reactor Building, the surface dose was

work to install the front room is underway. As of December 4, installation of 43 of 45 gantry units for Unit 2 fuel removal

As countermeasures, a procedure to carefully wipe the full-face mask was added to the educational material. Moreover,

- > Rearrangement of process related to Unit 6 spent fuel removal and work to remove fuel-containing rubble in Unit 3
- To secure space to accept 1,456 spent fuel assemblies of Unit 6 to the common pool, spent fuel assemblies stored in the common pool from FY2022 are being contained in 22 dry casks to be stored in the Temporary Cask Custody Area. As of December 13, 2023, 17 of 22 casks had been transported.
- For Unit 6 fuel removal, two of 68 transportations were completed in FY2022.
- Regarding the fuel assemblies removed from Unit 3 and stored in the common pool, rubble was included inside the fuel assemblies and calcium carbonate derived from rubble was detected in the common pool, deviating from the requirement to confirm the airtightness of dry casks (inclusion of foreign materials containing calcium carbonate as the main component on the flange face of the cask lid).
- Considering the increase in days due to measures to confirm dry cask airtightness in FY2022, the process to transport until the 16th cask by December 2023 and resume Unit 6 fuel removal from January 2024 was planned as the optimal schedule.
- At present, the work progress has improved by devising work such as preliminary cleaning of fuel assemblies by water flow as part of measures for air tightening. For this reason, securing space in the common pool by dry casks (22 units) will be prioritized. The process will be reviewed to resume Unit 6 fuel removal from May 2024 and subsequent suspension (rearrangement) due to facility inspection during Unit 6 fuel removal will be reduced to increase work efficiency.
- For fuel assemblies removed from Unit 3 stored in the common pool, as part of a fundamental solution, rubble included inside the fuel assemblies, which represents a source of calcium carbonate, will be removed.

## Retrieval of fuel debris

- Sampling of S/C inclusive water to decrease the Unit 1 PCV water level (follow-up report on sampling results)
- To increase the seismic resistance of the Unit 1 Primary Containment Vessel (PCV), the PCV water level will be reduced. Moreover, to decrease the PCV water level, the installation of the water level gauge and water intake equipment is being examined.
- To assess the quality of inclusive water in the Suppression Chamber (S/C) and the status of the S/C bottom more accurately, sampling of S/C inclusive water (upper and middle parts inside the CUW pipe and lower end of the CUW pipe (lower part of S/C)) was conducted from the CUW pipe, a candidate in which the PCV water level gauge and water intake equipment would be installed, before installing this equipment.
- At all points, Cs-137 was 10<sup>-9</sup> Bg/L and Sr-90, 10<sup>-7</sup> Bg/L and total α radioactivity was below the detection limit.
- General bacterial counts were below the detection limit at the upper and middle parts inside the CUW pipe and 1.0×10<sup>4</sup> CFU/mL at the lower end of the CUW. No sulfate reduction bacteria counts were detected at any points of the upper and middle parts inside the CUW pipe and the lower end of the CUW pipe. At the lower end of the CUW pipe, general bacterial counts were 10<sup>4</sup> CFU/mL or less and no sulfate reduction bacteria counts were detected, therefore the risk of bacterial corrosion was considered low.
- $\geq$ Analysis status of deposits at the bottom of Unit 1 PCV (prompt report)
- In February 2023, the bottom deposit surface was sampled at four points of the outer periphery inside the Unit 1 Primary Containment Vessel (PCV) using the remotely operated underwater vehicle (ROV-E).
- The status of the deposit sampling points was determined and the deposit generation process was examined. As part of efforts to determine the status inside the RPV and PCV, deposits were transported to analytical institutions outside 1F for detailed analysis.
- This time, SEM/EDS analysis results on samples collected at the point nearest the pedestal opening (workers' access entrance) are disclosed.
- SEM/EDS analysis revealed that of the Fe and O existing across particles, iron rust was the main component and

scattered particles of U and Zr, presumably derived from fuel and Si, Al and Mg, presumably derived from PCV concrete and insulates, were also identified. The outline of these observation results resembled samples collected at a point away from the pedestal opening in 2017.

- Moreover, although on a small scale, particles containing Si and U existed, which is expected to have an impact on Si-O, detailed observation using TEM/EDS/electron diffraction will be conducted.
- Unit 2 Progress status toward PCV internal investigation and trial retrieval  $\geq$
- In the mockup facility in Naraha Town, based on the test status, to apply the robot arm to the site, efforts to resolve now underway.
- On site, before removing deposits inside X-6 penetration, from which the robot arm would be inserted into the PCV, equipment to the X-53 penetration is underway.
- Based on the deposit removal status inside the X-6 penetration and the test of the robot arm, both of which are to commence from early January, the process will be refined to ensure safe and careful trial retrieval.
- > Analytical results of smear of Units 1/2 SGTS pipes removal (part 1) and dose investigation
  - In May 2022, the inside of the Unit 2 SGTS pipe was wiped (using smear filter paper) and samples were collected and analyzed at JAEA.
- · Analytical results of the y-ray nuclide revealed that Cs-137 and -134 were detected but no other nuclides. The presence of americium 241 and other elements were confirmed in the low-energy area but were not detected. In the SEM/EDS observation, iron was the main component and no fission products other than cesium or fuel-derived components were detected.
- To confirm the impact on surrounding areas during the gamma-camera measurement and examine the radiation protection measures for future work, for the Units 1/2 SGTS pipes temporarily stored on the Unit 1 Turbine Building roof and the Unit 1 Control Building roof, the dose inside the SGTS pipes was investigated using a remotely operated robot (Spot). Based on the measurement results, high dose gas was assumed to have flown into Unit 2 pipes. For details, investigation and analysis will be conducted.
- Together with the y-camera of the Secretariat of the Nuclear Regulation Authority, measurement was conducted to acquire knowledge on corded masks owned by TEPCO and Compton of JAEA.
- · Regarding corded masks of TEPCO, the measurement time was extended from the previous one minute to five analyzed at JAEA.

Plans to store, process and dispose of solid waste and decommission of reactor facilities Promoting efforts to reduce and store waste generated appropriately and R&D to facilitate adequate and safe storage, processing and disposal of radioactive waste

- Management status of rubble and trimmed trees
- As of the end of November 2023, the total storage volume for concrete and metal rubble was approx. 394,800 m<sup>3</sup> to areas around Units 1-4 Reactor Buildings.

efforts to determine the particle experience temperature. To confirm the existence state and crystal structure of U in

issues like improving work efficiency and increasing accuracy are being made and tests for building access routes are

work to install the deposit removal equipment was completed on December 14. Subsequently, installation of the spray

minutes. However, in the obtained image, the S/N rate was poor, a virtual image (ghosting) was generated and a radiation source existed near the center of the image. Re-examination is required and a Compton image is being

(+1,300 m<sup>3</sup> compared to the end of October with an area-occupation rate of 77%). The total storage volume of trimmed trees was approx. 87,500 m<sup>3</sup> (-4,700 m<sup>3</sup>, with an area-occupation rate of 50%). The total storage volume of used protective clothing was approx. 22,500 m<sup>3</sup> (a slight decrease, with an area-occupation rate of 89%). The total storage volume of radioactive solid waste (incinerated ash and others) was approx. 38,200 m<sup>3</sup> (a slight increase, with an areaoccupation rate of 60%). The increase in rubble was attributable to decontamination of flanged tanks and work related

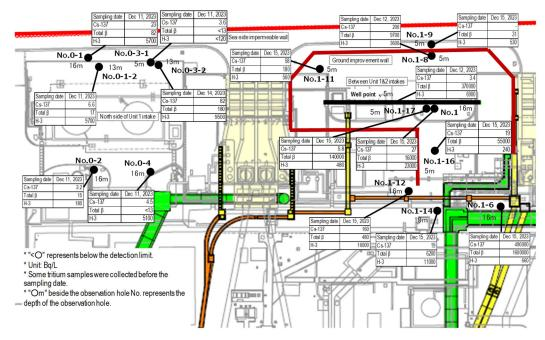
- Management status of secondary waste from water treatment
- As of November 30, 2023, the total storage volume of waste sludge was 427 m<sup>3</sup> (area-occupation rate: 61%), while that of concentrated waste fluid was 9,472 m<sup>3</sup> (area-occupation rate: 92%). The total number of stored spent vessels, High-Integrity Containers (HICs) for multi-nuclide removal equipment and others, was 5,673 (area-occupation rate: 87%).

## Reduction in radiation dose and mitigation of contamination

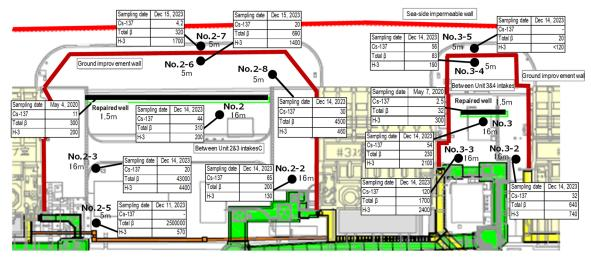
Effective dose-reduction at site boundaries and purification of port water to mitigate the impact of radiation on the external environment

- Status of the groundwater and seawater on the east side of Turbine Building Units 1-4
- In the Unit 1 intake north side area, the H-3 concentration was below the legal discharge limit of 60,000 Bg/L at all observation holes and remained constant or has been declining overall. The concentration of total  $\beta$  radioactive materials has remained constant overall but increased temporarily from April 2020 and is even increasing or declining at many observation holes at present, including Nos. 0-1, 0-1-2, 0-3-1, 0-3-2 and 0-4. The trend continues to be carefully monitored.
- In the area between the Unit 1 and 2 intakes, the H-3 concentration has remained below the legal discharge limit of 60,000 Bg/L at all observation holes. It has been increasing or declining at Nos. 1-14, 1-16 and 1-17 but has otherwise remained constant or been declining overall. The concentration of total β radioactive materials has remained constant overall but has been increasing or declining at many observation holes, including Nos. 1-6, 1-9, 1-11, 1-12, 1-14, 1-16 and 1-17. The trend continues to be carefully monitored.
- In the area between the Unit 2 and 3 intakes, the H-3 concentration has been below the legal discharge limit of 60,000 Bg/L at all observation holes. It has been increasing and declining at Nos. 2-3, 2-5, 2-6 and 2-7 but has remained constant overall. The concentration of total  $\beta$  radioactive materials has remained constant overall but has been increasing or fluctuating at No. 2-5. The trend continues to be carefully monitored.
- In the area between the Unit 3 and 4 intakes, the H-3 concentration has been below the legal discharge limit of 60,000 Bg/L at all observation holes and remained constant or been declining overall. The concentration of total β radioactive materials has remained constant overall but has been increasing or declining at Nos. 3-4 and 3-5. The trend continues to be carefully monitored.
- In the groundwater on the east side of the Turbine Buildings, as with the total β radioactive materials, the concentration of cesium has also remained constant as the overall area but been increasing or declining and exceeded the previous highest record at some observation holes. Investigations into the fluctuation are underway for Nos. 0-3-2, 1, 1-6, 2-5, 2-6 and 3-3.
- The concentration of radioactive materials in drainage channels has remained constant overall, despite increasing during rainfall. In Drainage Channel D, drainage of the low-dose area on the west side of the site started to pass from August 30, 2022. It has remained low, despite increasing in concentrations of cesium and total β radioactive materials during rainfall. From November 29, 2022, continuous monitors were installed and drainage around the Units 1 and 2 switch yard started to pass.
- In the open channel area of seawater intake for Units 1 to 4, the concentration of radioactive materials in seawater has remained below the legal discharge limit and been declining long term, despite the temporary increases in Cs-137 and Sr-90 observed during rainfall. They have also been declining following the completed installation and the connection of steel pipe sheet piles for the sea-side impermeable walls. The concentration of Cs-137 remained slightly higher in front of the south-side impermeable walls and slightly lower on the north side of the east breakwater since March 20, 2019, when the silt fence was transferred to the center of the open channel due to mega float-related construction.
- In the port area, the concentration of radioactive materials in seawater has remained below the legal discharge limit and has been declining long term, despite temporary increases in Cs-137 and Sr-90 observed during rainfall. They have remained below the level of those in the Units 1-4 intake open channel area and been declining following the completed installation and connection of steel pipe sheet piles for the sea-side impermeable walls.

 In the area outside the port, regarding the concentration of radioactive materials in seawater, those of Cs-137 and Srresults of the oceanic dispersion simulation.



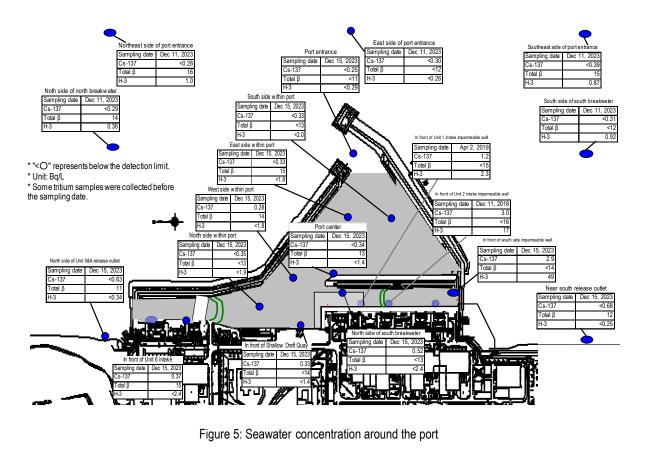
<Unit 1 intake north side, between Unit 1 and 2 intakes>



<Between Unit 2 and 3 intakes, between Unit 3 and 4 intakes>

Figure 4: Groundwater concentration on the Turbine Building east side

90 declined and remained low after steel pipe sheet piles for the sea-side impermeable walls were installed and connected. Regarding the concentration of Cs-137, a temporary increase was sometimes observed on the north side of the Unit 5 and 6 outlets and near the south outlet due to the influence of weather, marine meteorology and other factors. Regarding the concentration of Sr-90, variation was observed in FY2021 in the area outside the port (north and south outlets). Monitoring of the tendency continues, including the potential influence of the weather, marine meteorology and others. During the period of discharge of ALPS treated water, the concentration of tritium increased at the sampling point near the discharge outlet, but this was considered as within the assumed range based on the



## Outlook of the number of staff required and efforts to improve the labor environment and conditions

Adequate number of staff will be secured in the long-term, while firmly implementing radiation control of workers. The work environment and labor conditions will be continuously improved by responding to the needs on the site.

- Staff management
- The monthly average total of personnel registered for at least one day per month to work on site during the past guarter from August to October 2023 was approx. 9,400 (cooperating company workers and TEPCO HD employees), which exceeded the monthly average workforce (approx. 7,600). Accordingly, sufficient personnel were registered to work on site.
- It was confirmed with the prime contractors that the estimated manpower necessary for the work in January 2024 (approx. 4,300 workers per day: cooperating company workers and TEPCO HD employees) would be secured at present. The average numbers of workers per day for each month (actual values) for the most recent 2 years were maintained, at approx. 3,500 to 4,600.
- The number of workers from within Fukushima Prefecture increased slightly and the number of workers from outside remained constant. The local employment ratio (cooperating company workers and TEPCO HD employees) as of November 2023 remained constant at around 70%.
- The average exposure doses of workers were approx. 2.60, 2.51 and 2.16 mSv/person-year during FY2020, 2021 and 2022, respectively (The legal exposure dose limits are 100 mSv/person and 50 mSv/person-year over five years, the TEPCO HD management target is 20 mSv/person-year).
- For most workers, the exposure dose remained sufficiently within the limit and allowed them to continue engaging in radiation work.

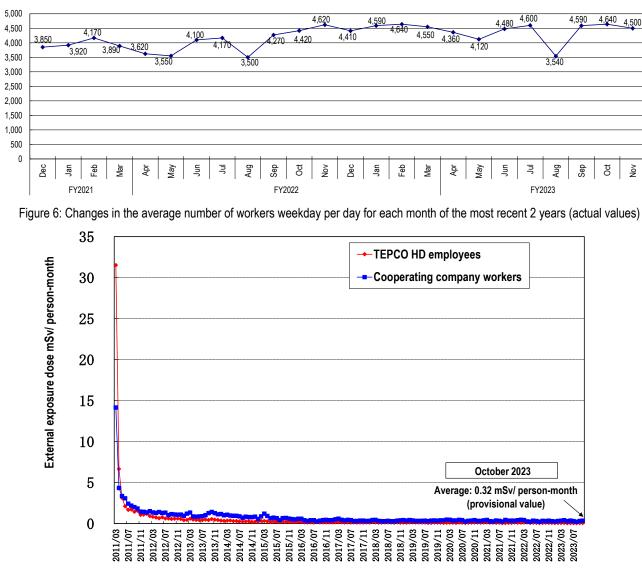


Figure 7: Changes in monthly average exposure dose of individual worker (monthly exposure dose since March 2011)

- Results of the 14th questionnaire survey for workers to improve the work environment  $\geq$
- · From July to August 2023, the 14th questionnaire survey was conducted as part of efforts to improve the work environment, to which approx. 5,000 workers responded.
- The results showed that an increased number of workers evaluated that concerns about working in the Fukushima working
- areas within and outside the NPS. Measures for improvement will be sequentially implemented.
- TEPCO will continue to listen carefully to workers' opinions and requests, strive to improve the labor environment and create "a safe and comfortable-to-work workplace."
- $\triangleright$ Countermeasures for infectious diseases
- decommissioning while prioritizing safety.
- Fukushima Daiichi Nuclear Power Station who wish to be vaccinated.

day

per

Workers weekday

4,410	4,590	4,640	4,550	4,360		4,480	4,600		4,590	4,640	4,500
					4,120			3,540			
Dec	Jan	Feb	Mar	Apr	May	Jun	Jul	Aug	Sep	Oct	Nov
_			1		~ .		FY2				_

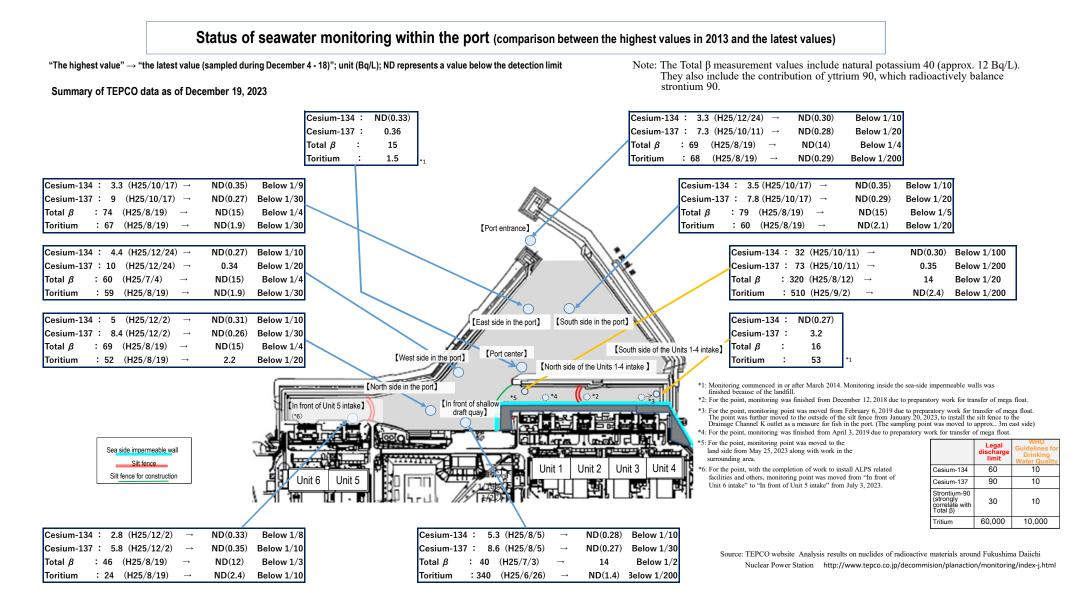
	-	←T	ΈP	CC	) H	De	em	plo	oye	es								
	_	<b>-</b> -C	00	pe	rat	ing	J C	om	ipa	ny	W	ork	er	s				
										C	)ctc	obe	r 20	023	}			
							A١	/era									nor	nth
										(pr		sio	nal	va	iue	)		$\searrow$
20/1107	2017/07	2017/11 2018/03	2018/07	2018/11	2019/03	2019/07	2019/11	2020/03	2020/07	2020/11	2021/03	2021/07	2021/11	2022/03	2022/07	2022/11	2023/03	2023/07

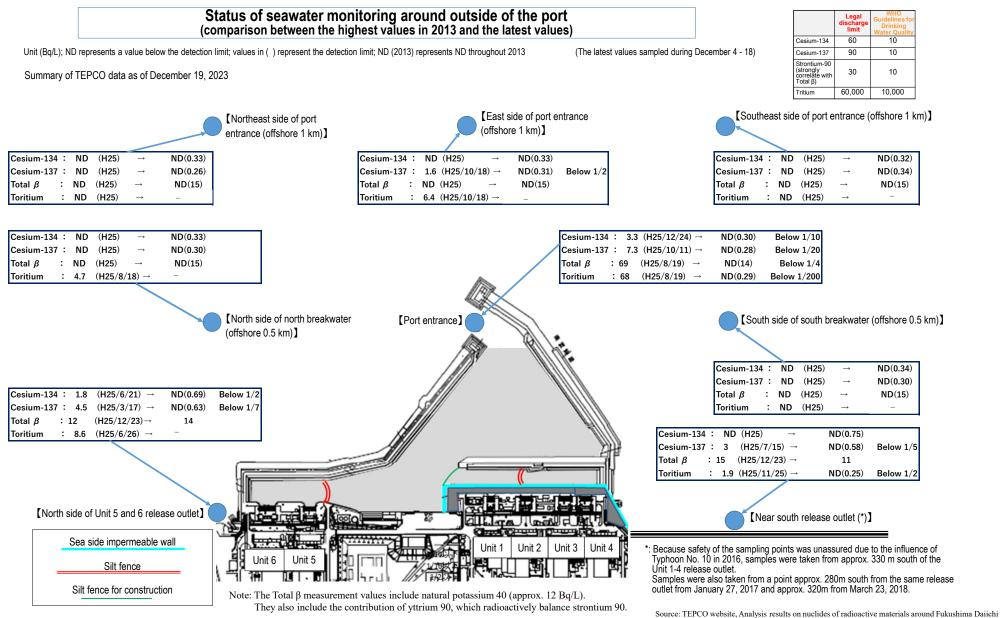
Daiichi Nuclear Power Station had been alleviated, considered their work in the NPS rewarding and wished to continue

· On the other hand, some points to be improved were revealed, such as workers feeling unsafe in certain common

Countermeasures for various infectious diseases (influenza, norovirus, COVID-19, etc.) depend on personal decisions and basic countermeasures (visiting medical institutions when feeling unwell, ventilation, avoidance of the "Three Cs." frequent handwashing, etc.) being implemented appropriately by each worker and TEPCO proceeds with

As in 2022, to prevent the spread of influenza infections and serious infections, a vaccination program of influenza has been implemented since October 2023 for TEPCO HD employees and cooperating company workers in the

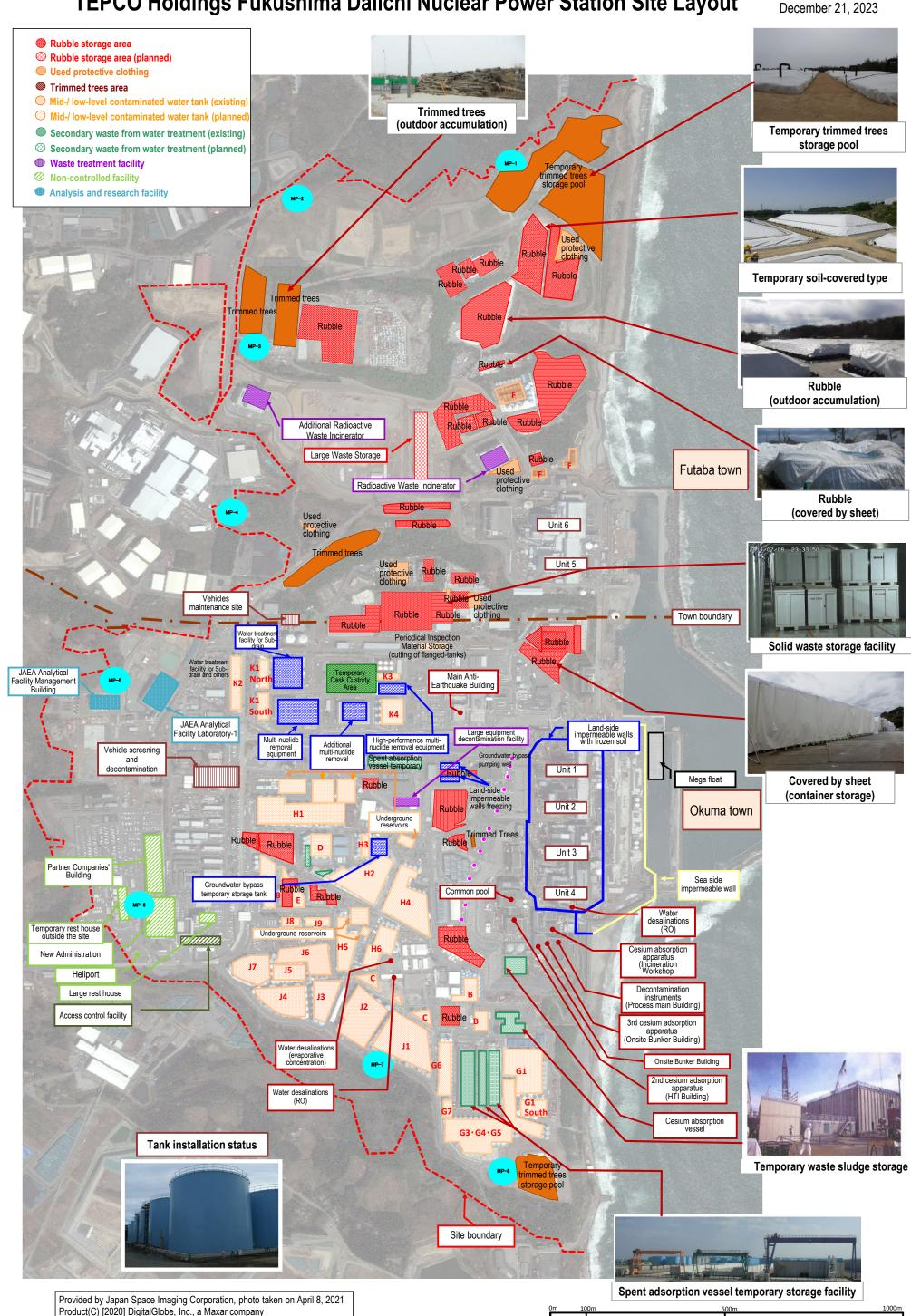




Nuclear Power Station http://www.tepco.co.jp/decommision/planaction/monitoring/index-j.html

# **TEPCO Holdings Fukushima Daiichi Nuclear Power Station Site Layout**

Appendix 2



### Contaminated water management 1

Efforts to promote contaminated water management based on three basic policies:

 "Remove" the source of water contamination (2) "Redirect" fresh water from contaminated areas
 "Retain" contaminated water from leakage

Milestones of the Mid- and-Long-Term Roadmap (major target processes)

• [Completed] Suppressing the amount of contaminated water generated to 150 m<sup>3</sup>/day or less (within 2020)
• Suppressing the amount of contaminated water generated to 100 m<sup>3</sup>/day or less (within 2025)
• [Completed] Treatment of contaminated water in buildings was completed\* (within 2020) \*Except for Units 1-3 Reactor Buildings. Process Main Building and High Temperature Incinerator Building.
• [Completed] Contaminated water in Reactor Buildings was reduced to about a half of the level at the end of 2020 (FY2022-FY2024)

Reference 1/6 December 21, 2023 Secretariat of the Team for

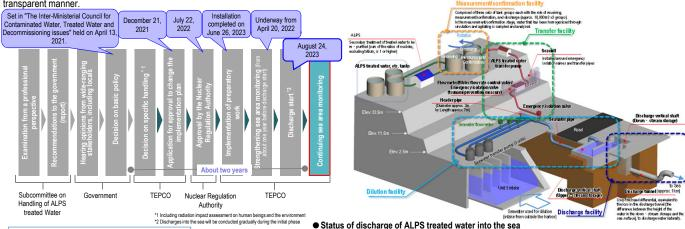
Countermeasures for Decommissioning, Contaminated Water and Treated Water

		2011 2012	2013	2014	2015	2016	2017	2018	2019	2020	2021	2022	2023	2024
		Reception start of contaminated water to Central Wa		ption Apparatus			2017				2021	2022	2023	2024
				RION)		lensed salt water complete		√Pu	rification of strontium-reduced water in f		f strontium-reduced water complete			
			202							( Tunicatori c				
						Adsorption Apparatus (KURION) (from	2015.1.6)							
						n Adsorption Apparatus (SARRY) (from								
	Contaminated water		err)		Reduction of strongum by 2nd Cesiur	Adsorption Apparatus (SARRY) (from	12014.12.20)							
	treatment facility	× 119			Treatment start of stronti	m-reduced water (ALPS: from 2015.12	4 additional: from 2015 5 27 biob.ne	formance: from 2015 4 15)		ntium by 3rd Cesium Adsorption App	aratus (SARRY II) (from 2019.7.12)			
			⊘Multi-nuclide Removal Equi	pment (ALPS) (System A: from 2013.3	.30, System B: from 2013.6.13, System	C: from 2013.9.27, hot tests conducted	d)	normance: norm 2013.4.13)						
				√Multi-nu	clide Removal Equipment (additional A	LPS)	⊽Start	of full-scale operation (from 2017.10.16						
		and a supervised by a new	Multi-n											1 (2003 0.0)
management [Remoun]		Landing of the second		ment (ALPS)	nuclide Removal Equipment (high per	ormance ALPS) (from 2014.10.18, not 1	tests conducted)			m <sup>3</sup> /day	I			med (2023.3.2)
		Cesium Adsorption Apparatus (SARRY)								1000 Groundwater bypa	Sub-drains went into operation	- <u></u> Co	intarinin rukuanmu balchi NrS intarinated water generated flow of groundwater, ninwater, etc.	-
		(0/44(1)		ench Purification by mobile equipmen	⊽Transfer of stagna	7Completion of tunnel filling nt water complete				800	Closure of land-side impermeable walls sta Freezing of land-side impermea	anad	40 ş	
										Closure of sea side impermeable walls v completed	vas vals (sea-side) was completed		ei dön t	
						nant water complete			vater pipe trench ) filling work	600 Approx. 470	Approx. 490 Approx. 490	Iand-side impermeable walls were evaluated completed except for a portion of the depths the three untroom depth sections, heading was completed by September 2	30 20	
	Removal of contaminated water	[Removal of conta				of shaft filling (except for upper part of	Shaft D)	Shart		ā 400	* Approx. 400		20 http://www.aliana	
	from seawater pipe	seawater pipe tren								200 Approx. 350 App	rox. 270 g	220 Approx, 180 '	10 5	
	bench										Approx. 200 • Approx. 140	220 prox. 170 Approx. 180 Approx. 140 Ap prox. 100 Approx. 120 Approx. 90 Appr	prox. 130 Approx. 90	
						7Transfer stagnant water complete 7Completion of filling parts running ove	er drainage channel		U.	0 272222	199979799999999999999999	응	2 3 5 4 5 7 8 3 5 4 5 7 8 3	
				1	Jnit 4			1				Y2018 FY2019 FY2020 FY	1 1	
								and the second second second				pressing the average amount of conta		
	Groundwater bypass		⊽Installation start of groundwater bypass	<b>∇</b> Operation start	of groundwater bypass (draina	ge started from 2014.5.21)						water generated to approx. 9		
		J J												
	Sub-drain	Pumping woll		start of Water-Treatment Facility Sub-drain & Groundwater drains	70000	tion start of sub-drain (drainag	in started from 2015 0 14)	▼Enhancement of tree	l atmost consoity					
	Suo-drain	Pumping well	special for	Sub-drain & Groundwater drains		capacity: 1000 m <sup>3</sup> /day)	e started from 2015.9.14)	(2000m <sup>3</sup> /day)	atment capacity					
management						,								
			and					operation on north and south sides ⊽Freezing	completion	In some temperature measureme channel cross, tempe	ent tubes near the K drainage ▽ erature exceeded 0°C locally			
	Land-side impermeable			C C					Start of maintenance operation in	all sections				
	wall			sin the start of	fland-side impermeable walls	▼Freezing start	Start of maintenance operation on east side⊽	▼Freezing completion	excent for some parts)		nce was detected on the impermeable s but test investigation is underway for t			
						Viried Zing Start	opolation on outstate v	V Treezing completion			,,			
		Sub-drain purification	in system	Land-side in	mpermeable wall brine		avement (facing)	Plac	ement of seaside		vement (facion)			
	Facing				ant) circulation pipe	(except for areas of 2.5 and	d 6.5m above sea level and around U		eable walls complete	(except for around Unit 1-4)	(meng)			
		High concentr detected fr	ation of radioactive materials	ve sea level - Start of ground improve	ement by water glass				11					
		Celected in		ping of water from contaminated areas	s (well point)			A STATE	the last					
	Bank groundwater	Vinetaliañon eta	rt of seaside impermeable walls		Σinci	allation of seaside impermeab	lo wallo complete	Part Instantion of the	The second second					
	measures	Vinselievon se	tor seasue impermeable waits		¥ IIIS	anation of seaside impermeas	le waits complete	Statement of the local division of the local						
					70	peration start of groundwater drain (pun	nping-up started on 2015.11.5)		1		141			
								Contraction of the second				4		
				70	⊂ Completion of purific     ompletion of replacement of steel square	ation treatment of RO concentrated salt	water		TRemouth of steel begins that task	complete (except for condensed wa	eta liquid			
		V Sibilage in alder aquale brika			Inpetion of replacement of sizer side					complete (exception condensed wa				
				age (300L) from flanged tank	rod tank									
				Completion of fence to prevent leaka				<b>V</b> P	I urification of strontium-reduced	water in flanged tanks compl	ete			
			n flanged tank		ce height complete		-				England and			
	Charges facility						17							
	Storage lacinty		∠Leakage of contaminate	d water from underground reservoir =>	Start of transfer to tanks						Elanged on	d welded-joint tanks		1
				taminated water to tanks complete							rialiged an	u weiueu-juint tanks		
				el welded joint tanks		600					f strontium-reduced water complete			
							Construction of welded-jo	int tanks						
					nwater within tank fences by rainwater tr	atment facility (from 2014.5.21)								1
						naintain water-level difference with sub				~	Treatment of stagnant water in	n buildings complete		
			er start \rightarrow Completion of work to impre-	ove reliability of transfer line (replacent	ernt with PE pipes) ⊽Transfer	start from each building to Central Rw 8	Building						to approx. half of the level	el at the end of 2020 achieven
								B ⊽Separati	on of stagnant water between Units 1 an					
Trootmont	stannant water	⊽Installation of stagnant water transfer equipment/trans				1				⊽Floor	exposure of Unit 2 T/B, Rw/B		t water level of Unit 2 R/B	
Treatment of	stagnant water	⊽installation of stagnant water transfer equipment/trans						- 1	Light 3 and 4	∀Eloor expos	ure of Unit 3 T/B, Rw/B			get water level of Unit 1, 3 R/I
Treatment of	stagnant water	Vinstaliation of stagnant water transfer equipment/trans												
Treatment of r	stagnant water	Vinsbildon of stegrant weler transfer equipment/trans									ure of Unit 4 R/B, T/B, Rw/B			
Treatment of a	stagnant water		mination start of measures to close building open		for Units 1 and 2 T/B complete	1.84	the second by		Process Main Building complete	⊽Floor expos	ure of Unit 4 R/B, T/B, Rw/B	♥Measures to close openings	s were completed	
Treatment of a	stagnunt water				x for Units 1 and 2 T/B complete ⊽Work for HTI building complete		ter t			⊽Floor expos	ure of Unit 4 R/B, T/B, Rw/B	✓Measures to close openings     ∀Work for Units 1-4 RwB was comple	s were completed	
Treatment of :									Process Main Building complete	⊽Floorexpos ⊽Wo	ure of Unit 4 R/B, T/B, Rw/B nk for Unit 1-3 R/B complete		s were completed	
Treatment of r		\ \\\\\\\\\\\\\\\\\\\\\\\\\\\\\\\\\\\	\						Process Main Building complete VWork for Unit 3 T/B complete Construction	⊽Floor expos	ure of Unit 4 R/B, T/B, Rw/B rk for Unit 1-3 R/B complete Japan Trench tsunami seawall		s were completed	
Treatment of : easures to tsunami			\						Process Main Building complete	⊽Floor expos	ure of Unit 4 R/B, T/B, Rw/B nk for Unit 1-3 R/B complete		s were completed	
Treatment of r		\ \\\\\\\\\\\\\\\\\\\\\\\\\\\\\\\\\\\	\					\_\\\\\\\\\\\\\\\\\\\\\\\\\\\\\\\\\\\	Process Main Building complete Work for Unit 3 TiB complete Construct Tsunami	⊽Roorexpos ⊽We In start of Chishima Trench seawall ⊽Completin	ure of Unit 4 RB, T/B, Rw/B nk for Unit 1.3 R/B complete Japan Trench tsunami seawall n of installationOn-site start		s were completed	
Treatment of		\ \\\\\\\\\\\\\\\\\\\\\\\\\\\\\\\\\\\	\					\_\\\\\\\\\\\\\\\\\\\\\\\\\\\\\\\\\\\	Process Main Building complete VWork for Unit 3 T/B complete Construction	⊽Roorexpos	ure of Unit 4 R/B, T/B, Rw/B rk for Unit 1-3 R/B complete Japan Trench tsunami seawall		s were completed	

## 2 Handling of ALPS treated water

In "The Inter-Ministerial Council for Contaminated Water, Treated water and Decommissioning" held on April 13, the basic policy on how to handle ALPS treated water was set. Based on this, the response of TEPCO was announced on April 16.

Regarding the discharge of ALPS treated water into the sea. TEPCO must comply with regulatory and other safety-related standards to ensure the safety of the public. surrounding environment and agricultural, forestry and fishery products. To minimize adverse impacts on reputation, monitoring will be further enhanced, objectivity and transparency ensured by engaging with third-party experts and safety checked by the IAEA. Moreover, accurate information will be disseminated continuously and in a highly transparent manner.



and sampled.

November 20.

discharge was completed on September 11.

### Information provision and communication to foster understanding

Occasions to deepen the understanding are organized by communications related to decommission via various media and visit to the power station.



On the dedicated website "Treated Water Portal Site" (Japanese, English, Chinese and Korean) within the TEPCO website, monitoring results of radioactive materials are published timely.



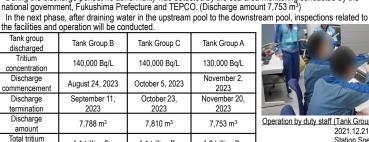
Visit and dialogue meeting of Fukushima Daiichi Nuclear Power Station have been held since 2019 for 13 cities, towns and villages.

Dialogue meeting



Through various opportunities such as visit and on-site explanations, communications continue where opinions of related parties are heard, their thought is taken seriously. and TEPCO conveys its efforts, thought and countermeasures for reputational damage.

### Examination concerning handling of ALPS treated water



On August 22, 2023, as the 1st phase of the 1st discharge of ALPS treated water, a small amount of ALPS

water was diluted as assumed, diluted ALPS treated water was stored in the discharge shaft (upstream pool)

On August 24, regarding tritium concentration of diluted ALPS treated water, it was confirmed the analytical

Discharge of ALPS treated water from Tank Group C of the measurement / confirmation facility into the sea

confirmation facility into the sea (3rd discharge) commenced. Since the commencement of discharge, it has

been confirmed that the discharge was conducted safely as planned based on the results of guick analysis

During the discharge period, no abnormality was detected by the sea area monitoring conducted by the

conducted daily by TEPCO on tritium in seawater. The 3rd discharge was conducted safely as planned while

From November 2, 2023, discharge of ALPS treated water from Tank Group A of the measurement /

confirming that the discharge satisfied the national government's requirement and was completed on

(2nd discharge) commenced from October 5, 2023, and completed on October 23.

value was within the range of uncertainty of calculated concentration and below 1.500 Bg/L. Subsequently. discharge of ALPS treated water into the sea commenced from the same day (August 24) and the 1st

Operation by duty staff (Tank Group B, 2nd phase)

Plot: Average of each measurement resul 1400 -Annroximate curve 1200 Measurement value (intake test) 1000 A Measurement value (discharge test) 800 Tritium concentration in seawater 600 400 Discharge test 200 120 144 Discharge test elapsed time · Daily rearing status is published in the TEPCO website and Twitter TEPCO website





### Publication of the Comprehensive Report of the IAEA safety review

The Comprehensive Report on the safety review concerning handling of ALPS -treated water was published by the IAEA on July 4, 2023.


In the Executive Summary of the IAEA Comprehensive Report, the IAEA concluded the following: (1) the activities by Japan associated with the discharge of ALPS treated water into the sea are consistent with relevant international safety standards,

(2) the discharge of the ALPS treated water will have a negligible radiological impact on people and the environment.

We will continue to share necessary information with the IAEA, while striving to foster further understanding of the international community about the discharge of ALPS treated water into the sea.

Sampling of ALPS treated water in the presence of the IAEA

2021.12.21 The "Application Documents for Approval to Amend the Implementation Plan for Fukushima Daiichi Nuclear Power Station Specified Nuclear Facility" regarding ALPS treated water were submitted to the Nuclear Regulation Authority 2021.12.28 "The Action Plan concerning the Continuous Implementation of the Basic Policy on Handling of ALPS Treated



Reference 2/6 December 21, 2023 Secretariat of the Team for Countermeasures for Decommissioning, Contaminated Water and Treated Water

Flounder in rearing preparation tank



 Measurement of tritium concentration of flounder (tritium concentration less than 1,500 Bg/L) and analysis of results

- To alleviate concerns and lead to relief of local residents,

been conducted in Japan and overseas. Based on the

growing environment" will also be reaffirmed.

related parties and the everyone in society, marine orgasms

controls. The progress will be shown coherently and clearly.

are being reared in tanks of seawater containing ALPS treated water and the status is compared with the original seawater

- Regarding behaviors of tritium and others, a lot of research has

experimental results. firstly experimental data for a half year will

be collected and subsequently, the same as past experimental

results, the theory "tritium in vivo is not concentrated and the

concentration of tritium in vivo will not exceed the level in the

Based on the measurement results of tritium concentration, the following was confirmed as in the past insight: -Frror bar: Standard deviation

Intake test The tritium concentration did not exceed the level in the growing environment (in this test, the concentration exceeding the level in ALPS treated water diluted with seawater) The tritium concentration reached equilibrium in a certain period [Discharge test] When flounder having reached equilibrium in the tritium concentration higher than the level of normal seawater is returned to normal seawater, the concentration decreased over time treated water (approx. 1 m3) was diluted with seawater (approx. 1,200 m3), and to confirm that ALPS treated

ingtest/index-j.html

Rearing test of marine organisms

### Milestones of the Mid- and-Long-Term Roadmap (major target processes)

Completion of Unit 1-6 fuel removal (within 2031)

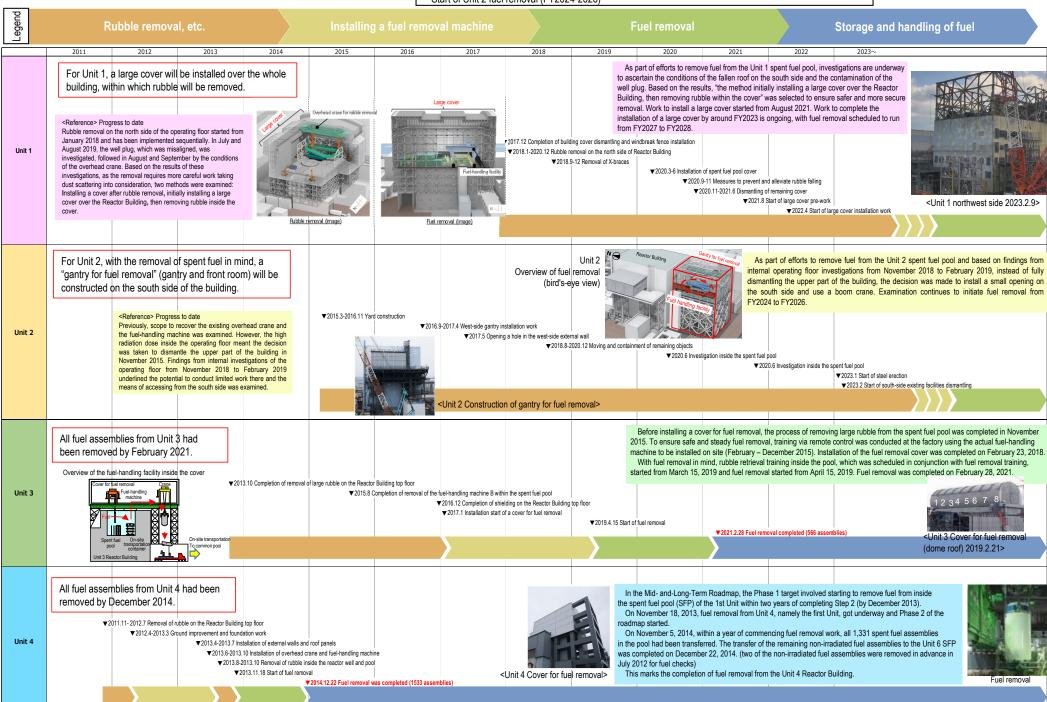
· Completion of installation of Unit 1 large cover (around FY2023), start of Unit 1 fuel removal (FY2027-2028)

Reference 3/6 December 21, 2023

Secretariat of the Team for Countermeasures for Decommissioning,

Contaminated Water and Treated Water

Start of Unit 2 fuel removal (FY2024-2026)



Milestones of the Mid- and-Long-Term Roadmap (major target processes)

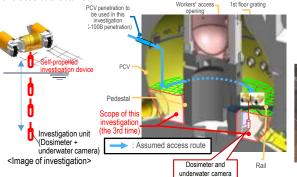
Start of fuel debris retrieval from the first unit (Unit 2). Expanding the scale in stages (within 2021 \* The schedule will be extended for about 1 year due to the spread of COVID-19 infections)

### Before removing fuel debris, investigations inside the Primary Containment Vessel (PCV) are conducted to inspect the conditions there, including locations of fuel debris.

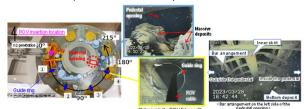
### **Unit 1** Investigation overview

 In April 2015, a device having entered the inside of the PCV via a narrow opening (bore: 0100 mm) collected information such as images and airborne dose inside the PCV 1st floor.

• In March 2017, an investigation using a self-propelled investigation device was conducted to inspect the spreading of debris to the basement floor outside the pedestal, with images taken of the PCV bottom status for the first time. The conditions inside the PCV will continue to be examined, based on the imagery and dose data obtained



 In February 2022, the guide ring" was installed to facilitate the investigation. From March 28, 2023, the investigation inside the pedestal by ROV-A2 started and confirmed that a portion of the bar arrangement was exposed. Regarding the soundness of the pedestal, based on the past earthquake resistant evaluation by the International Research Institute for Nuclear Decommissioning (IRID), it was evaluated that even though a portion of the pedestal was lost, there would be no serious risk. However, as the present information is very limited, the investigation will continue to acquire as much information as possible for continued evaluation.



Unit 1 PCV internal investigation

Investigations	1st (2012.10)	<ul> <li>Acquiring images</li> <li>Measuring the air temperature and dose rate</li> <li>Measuring the water level and temperature</li> <li>Sampling segmant water</li> <li>Installing permanent monitoring instrumentation</li> </ul>				
	2nd (2015.4)	Confirming the status of the PCV 1st floor - Acquiring images - Measuring the air temperature and dose rate - Replacing permanent monitoring instrumentation				
inside the PCV	3rd (2017.3)	Confirming the status of the PCV 1st basement floor - Acquiring images - Measuing the dose rate - Sampling deposit - Replacing permanent monitoring instrumentation				
	4th (From 2022.2)	Acquiring information inside PCV (inside/outside of the perdestal) - Acquiring images - Measuring deposit thickness and sampling deposit - Detecting deposit debris, 3D mapping				
Leakage points from PCV	- PCV vent pipe vacuum break line bellows (identified in 2014.5)     - Sand cushion drain line (identified in 2013.11)					
Evaluation of the location of fuel debris inside the reactor by measurement using muons Confirmed that there was no large fuel in the reactor core. (2015.2-5)						

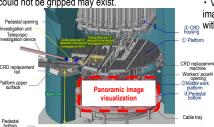
### Unit 2 Investigation overview

 In January 2017, a camera was inserted from the PCV penetration to inspect the conditions of the rail on which the robot traveled. The results of a series of investigations confirmed some gratings had fallen and deformed as well as a quantity of deposit inside the pedestal.

 In January 2018, the conditions below the platform inside the pedestal were investigated Based on the analytical results of images obtained in the investigation, deposits, probably including fuel debris, were found at the bottom of the pedestal. Moreover, multiple parts exceeding the surrounding deposits were also detected. We presumed that there were multiple instances of fuel debris falling.

· In February 2019, an investigation touching the deposits at the bottom of the pedestal and on the platform was conducted and confirmed that the pebble-shaped deposits, etc. could be moved and that hard rock-like deposits that could not be gripped may exist.

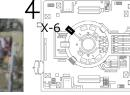




panoramic image visualization)

 In October 2020, as part of work to prepare for the PCV internal investigation and trial retrieval, a contact investigation to study deposits inside the penetration (X-6 penetration) was conducted, which involved inserting a guide pipe incorporating an investigative unit into the penetration. This confirmed that deposits inside the penetration had not deformed and come unstuck. The investigative information obtained will be utilized in the mockup test of the equipment to remove deposits inside the X-6 penetration.





<Conditions of deposits before and after contact>

<Unit 2 Reactor Building 1st floor Location of the penetration>

### Unit 2 PCV internal investigation

	1st (2012.1)	- Acquiring images - Measuring the air temperature					
Investigations inside the PCV	2nd (2012.3)	- Confirming water surface - Measuring the water temperature     - Measuring the dose rate					
	3rd (2013.2 - 2014.6)	<ul> <li>Acquiring images</li> <li>Sampling stagnant water</li> <li>Measuring water level</li> <li>Installing permanent monitoring instrumentation</li> </ul>					
	4th (2017.1-2)	- Acquiring images - Measuring the dose rate - Measuring the air temperature					
	5th (2018.1)	- Acquiring images - Measuring the dose rate - Measuring the air temperature					
	6th (2019.2)	- Acquiring images - Measuring the dose rate - Measuring the air temperature - Determining characteristics of a portion of deposit					
Leakage points from PCV							
Evaluation of the location of fuel debris inside the reactor by measurement using muons. The existence of high-density materials, which were considered to constitute fuel debris, was confirmed at the bottom of RPV and in the lower part and outer periphery of the reactor core. It was assumed that a significant portion of fuel debris existed at the bottom of RPV. (2016.3-7)							

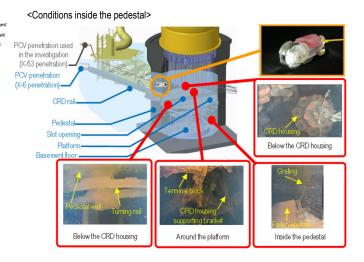
### Unit 3 Investigation overview

 In October 2014, the conditions of X-53 penetration, which may be under water and which is scheduled for use to investigate the inside of the PCV, was investigated via remote-controlled ultrasonic test equipment. The results showed that the penetration was not under water.

 In October 2015, to confirm the conditions inside the PCV, an investigative device was inserted into the PCV from X-53 penetration to obtain images, data on dosage and temperature and sample stagnant water. No damage to the structure and walls inside the PCV was identified and the water level was almost identical to estimated values. In addition, the dose inside the PCV was confirmed to be lower than in other Units.

• In July 2017, the inside of the PCV was investigated using the underwater ROV (remotely operated underwater vehicle) to inspect the inside of the pedestal. Analysis of the imagery obtained in the investigation identified damage to multiple structures and the supposed core internals.

· Videos obtained in the investigation were reproduced in 3D. Based on the reproduced images, the relative positions of the structures, such as the rotating platform slipping off the rail with a portion buried in deposits, were visually understood.

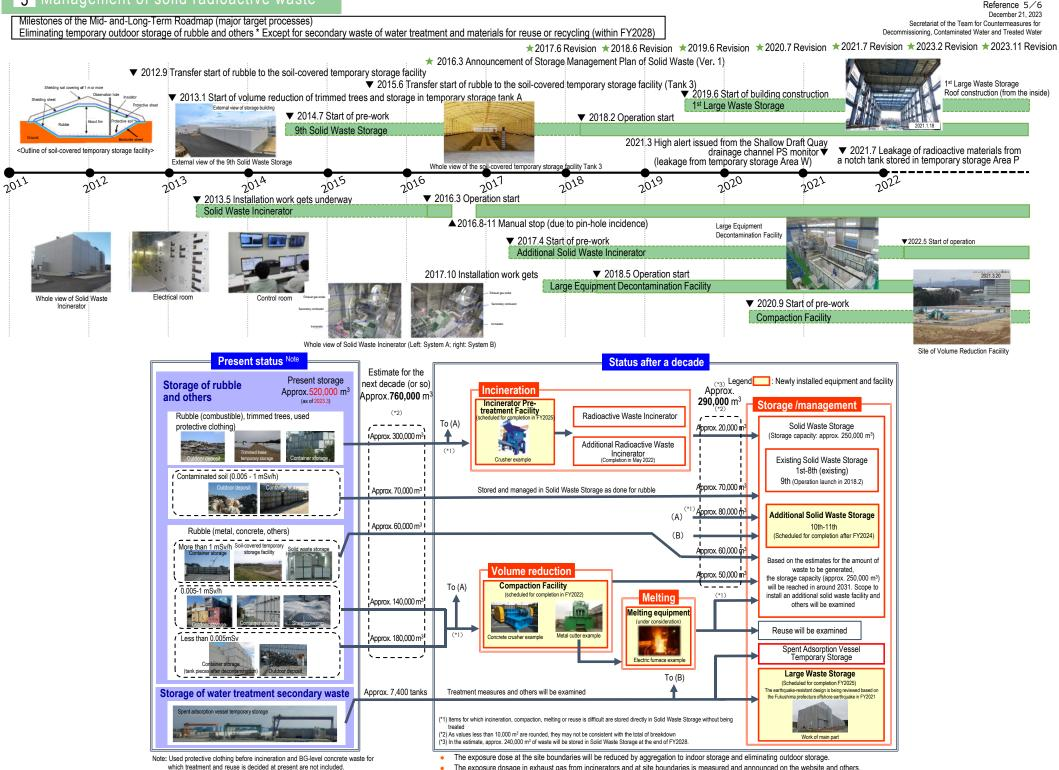


### Unit 3 PCV internal investigation

Investigations inside the PCV	1st (2015.10-12)	Acquiring images     Measuring the air temperature and dose rate     Measuring the water level and temperature     Sampling stagnant water     Installing permanent monitoring instrumentation     (2015.12)					
	2nd (2017.7)	<ul> <li>Acquiring images</li> <li>Installing permanent monitoring instrumentation (2017.8)</li> </ul>					
Leakage points from PCV - Main steam pipe bellows (identified in 2014.5)							
Evaluation of the location of fuel debris inside the reactor by measurement using muons. The evaluation confirmed that no large lump existed in the core area where fuel had been placed and that a portion of the fuel debris potentially existed at the bottom of the RPV. (2017.5-9)							

Reference 4/6 December 21 2023 Secretariat of the Team for Countermeasures for Decommissioning, Contaminated Water and Treated Water

## 5 Management of solid radioactive waste



The exposure dosage in exhaust gas from incinerators and at site boundaries is measured and announced on the website and others. •

While ensuring reliable exposure dose management for workers, sufficient personnel are secured. Moreover, while getting a handle on on-site needs, the work environment and labor conditions are continuously improved.

Regarding the site-wide reduction in the radiation dose and prevention of contamination spreading, the radiation dose on site was reduced by removal of rubble, topsoil and facing. Moreover, the operation was improved to use environmentally-improved areas as a Green Zone, within which workers are allowed to wear general work clothes and disposable dustprotective masks which are less of a physical burden.





Move in general working clothes (2016.1.7) Facing (2017.4.13)

