# Situation of Storage and Treatment of Accumulated Water containing Highly Concentrated Radioactive Materials at Fukushima Daiichi Nuclear Power Station (447th Release)

April 13, 2020 Tokyo Electric Power Company Holdings, Inc.

## 1. Introduction

This document is to report the following matters in accordance with the instruction of "Installment of treatment facility and storing facility of water containing highly concentrated radioactive materials at Fukushima Daiichi Nuclear Power Station of the Tokyo Electric Power Company (Instruction) "(NISA No. 6, June 8, 2011), dated on June 9, 2011.

### <Instruction>

TEPCO should report to NISA the situation of storing and treatment of the contaminated water in the Power Station and the future forecast based upon the current situation has to be reported to NISA as soon as the treatment facility starts its operation. Also, subsequently, continued report has to be submitted to NISA once a week until the treatment of the accumulated water in the Central Radioactive Waste Treatment Facility is completed.

#### 2. Situation of storing and treatment of accumulated water in the building (actual record)

Stored amounts in each unit building (Units 1 to 4 (including condensers and trenches)) and stored and treated amounts, and other related data in the Accumulated Water Storing Facility as of April 9, 2020 are shown in the Attachment -1.

### 3. Forecast of storing and treatment

### (1) Short term forecast

Water transfer in Units 1 and 2 and Units 3 and 4 is planned based on the stored amount in the Accumulated Water Storing Facilities and the operating situation of the radioactive material treatment equipment and the subdrain catchment facility. Water is transferred to the Process Main Building and/or High Temperature Incinerator Building as Accumulated Water Storing Facilities.

Treatment is implemented considering the state of storage and transfer of Accumulated Water Storing Facilities.

We assume stored amounts in each unit building (Units 1 to 4 (including condenser and trench)), and stored and treated amounts, and other related data in the Accumulated Water Storing Facilities as of April 16, 2020 are shown in Attachment -2.

1

#### (2) Middle term forecast

Regarding accumulated water in Units 1 and 2 buildings and Units 3 and 4 buildings, from the viewpoint of reducing the risks of discharging to the ocean and leaking into the groundwater, it is necessary to keep enough capacity for the accumulated water in the building until its level reaches TP. 2,564 and to keep the accumulated water level lower than the groundwater level.

On the other hand, based on the view of limiting inflow of underwater to buildings and reducing the amount of emerged accumulated water, we are planning to transfer accumulated water keeping specific water-level difference between accumulated water in the building around and subdrain water and making the lowest floor surface of buildings other than Units 1 to 3 reactor buildings where circulating water is injected into exposed by 2020.

As for accumulated water of the Process Main Building and the High Temperature Incinerator Building, we are planning to treat the accumulated water considering the situation of construction of middle and low level waste water tanks, the operation factor of the radioactive material treatment instruments and duration for maintenance.

We forecast stored amounts in each unit building (Units 1 to 4 (including condensers and trenches)), and storing and treatment situations in the Accumulated Water Storing Facilities for the next 3 months, as shown in Attachment -3.

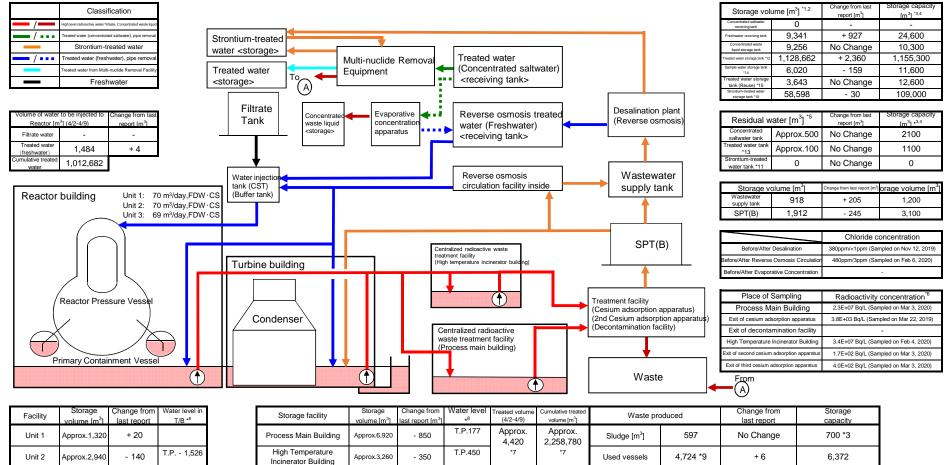
Stored amounts in each building and the water storage equipment are forecasted to be unchanged in case transfer and treatment were implemented as scheduled without rain. However, it would be subject to change depending on the operation factor of the radioactive material treatment instruments and so on.

Also, the water treated at the radioactive material treatment equipment (fresh water and condensed salt water) can be stored in the middle and low level waste water tanks.

END

#### Attachment-1

# Storage and treatment of high level radioactive accumulated water (as of April 9, 2020)



Approx.10,180 Total

\*1 The figures of the data are treated as a reference, because water levels during water transfer are not stable

\*2 The figures of the storage volume do not include those of the following volumes that have accumulated from the bottom of the tanks to the height of so-called "down scale (DS)," where water gauges show 0%:

Freshwater receiving tank (approx. 1,100m<sup>3</sup>), Concentrated waste liquid storage tank (approx.100m<sup>3</sup>), Treated water storage tank (approx. 2,000m<sup>3</sup>) Treated water storage tank (reuse) (approx, 0m<sup>3</sup>), Strontium-treated water storage tank (approx, 400m<sup>3</sup>)

\*3 The figures of the data show the operational limits.

3 the iguides of the coals show the operatorial initia.
4 The iguides of ite coals show the operatorial initia.
4 The figures of Storage capacity '0 on ot include those of the volumes that have accumulated from the bottom of the tanks to the height of so-called 'down scale (DS), 'where water gauges show 0%, However, each tank has the capacity that accomodates more than the storage volume that accumulates up to the height of 'DS.'

5 The figure of "Residual water" includes the one of the volumes that have accumulated from the bottom of the tanks to the height of so-called "down scale (DS)," where water gauges show 0%. The amount of the residual water of concentrated

saltwater is calculated based on that of the water treated through the ALPS and other facilities.

\*6 The data shown here are those of Cs-137.

7 Total treated amount of Cesium adsorption apparatus and 2nd Cesium adsorption apparatus and 3rd Cesium adsorption apparatus. Breakdown of the treated amount: Cesium adsorption apparatus (0m3)

2nd Cesium adsorption apparatus (4.140m<sup>3</sup>)

3rd Cesium adsorption apparatus (280m3)

Breakdown of the cumulative treated amount: Cesium adsorption apparatus (394,720m<sup>3</sup>) 2nd Cesium adsorption apparatus (1,824,360m<sup>3</sup>)

3rd Cesium adsorption apparatus (39,700 m3) \*8 The data of the water levels in the Reactor Buildings are the data as of 5 a.m., April 9.

\*9 Breakdown of the used vessels: Cesium adsorption apparatus (779), 2nd Cesium adsorption apparatus (230), 3rd Cesium adsorption apparatus (2) Others: Storage container (3,410), Treated column (17), Used vessel (221), Filiters and so forth (65)

\*10 Volume of the Strontium-treated water stored in the welded-type tanks

\*11 Volume of the Strontium-treated water remaining in the france-type tanks

\*12 Volume of the treated water stored in the welded-type tanks \*13 Volume of the treated water remaining in the frange-type tanks

\*14 Volume of the treated water stored in the ALPS sample tanks (france-type), the additional ALPS temporary storage tanks (welded-type)

and the high performance ALPS temporary storage tanks (welded-type) \*15 Volume of the treated water stored in the reuse welded-type tanks which stored strontium-treated water before

(These welded-type tanks have been resued from 2019.)

conducted whenever necessary

Approx.3,600

Approx.1,84

Approx.9,700

Unit 3

Unit 4

Total

- Due to other works, water transfer to the buildings (Units 1-4, Centrailzed radioactive waste rteatment facilities) was conducted whenever necessary. Operations of the Cesium Adsorption Apparatus have been suspended.

Water transfer from the Units 1-4 to the buildings (Units 1-4, Centrailzed radioactive waste treatment facilities) and to the treatment facilities was

Operations of the 2nd Cesium Adsorption Apparatus have been conducted; the availability factor is 49% (previous simulated : 50%)

T.P. - 1,252

T.P. - 1.479

Under

From April 8, operations of the 3rd Cesium Adsorption Apparatus have been resumed: the availability factors is 7% (previous simulated : 0%).

Storage capacity of treated water was changed as operations of new tanks started.

- 640

+ 20

Main operations that have been conducted during the period from April 2, 2020 to April 9, 2020]

#### Attachment-2

ade capa

[m<sup>3</sup>] <sup>\*2,3</sup>

24,600

10,300

1,155,300

11,600

12,600

109,000

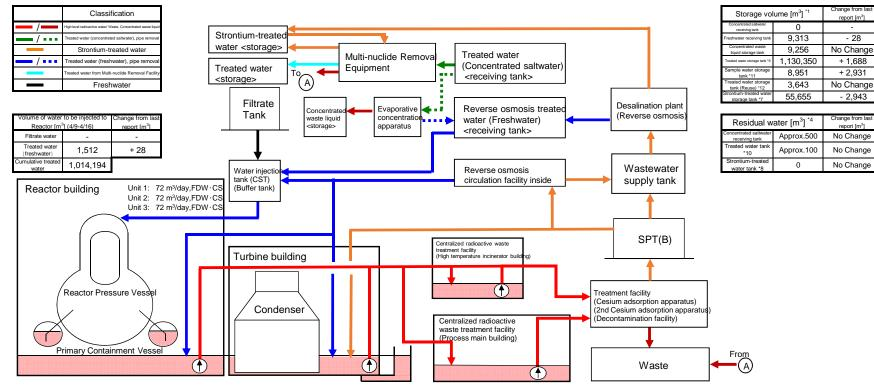
Storage capacity\*

Approx.2,100

Approx.1,100

0

# Storage and treatment of high level radioactive accumulated water (as of April 16, 2020)



Storage Facility	Storage volume [m <sup>3</sup> ]	Change from last report [m <sup>3</sup> ]	Water level	Treated volume (4/9-4/16)	Cumulative treated volume [m <sup>3</sup> ]	Waste produced		Change from last report	Storage capacity
Process Main Building	Approx.7,630	+ 710	T.P.428	Approx. 2,940	Approx. 2,261,720	Sludge [m <sup>3</sup> ]	597	No Change	700 *2
High Temperature Incinerator Building	Approx.2,750	- 510	T.P.31	*5	*5	Used vessels	4,734 *6	+ 10	6,372
Total	Approx.10,380								

[Main operations that are planned to be conducted during the period from April 9, 2020 to April 16, 2020]

Water transfer from the Units 1-4 to the buildings (Units 1-4, Centrailzed radioactive waste treatment facilities) and to the treatment facilities will

be conducted whenever necessary

Storage

Approx.1,310

Approx.2,630

Approx.3,650

Approx.1,750

Approx.9,340

Facility

Unit 1

Unit 2

Unit 3

Unit 4

Total

Change from

- 10

- 310

+ 50

- 90

last report

- Due to other works, water transfer to the buildings (Units 1-4, Centrailzed radioactive waste rteatment facilities) will be conducted whenever necessary. Operations of the Cesium Adsorption Apparatus will continue to be suspended.

Operations of the 2nd Cesium Adsorption Apparatus will be conducted (assumed availability factor : 30%).

Operations of the 3rd Cesium Adsorption Apparatus will continue to be suspended (assumed availability factor : 10%).

Water level in

T/B

T.P. - 1,666

T.P. - 1.252

TP - 1479

Under

\*1 The figures of "Storage volume" do not include those of the volumes that have accumulated from the bottom of the tanks to the height of so-called "down scale (DS)," where water gauges show 0%. \*2 The figures of the data show the operational limits.

2 The figures of "Storage capacitation initis." 3 The figures of "Storage capacity" do not include those of the volumes that have accumulated from the bottom of the tanks to the height of so-called 'down scale (DS)," where water gauges show 0%, However, each tank has the capacity that accomdates more than the storage volume that accumulates up to the height of 'DS." <sup>4</sup> The figure of 'Residual water' includes the one of the volumes that have accumulated from the bottom of the tanks to the height of so-called 'down scale (DS)," where water gauges show 0%. The amount of the residual water of concentrated saltwater

is calculated based on that of the water treated through the ALPS and other facilities. \*5 Total treated amount of Cesium adsorption apparatus and 2nd Cesium adsorption apparatus and 3rd Cesium adsorption apparatus Breakdown of the treated amount: Cesium adsorption apparatus (0m<sup>3</sup>) 2nd Cesium adsorption apparatus (2,520m<sup>3</sup>)

3rd Cesium adsorption apparatus (420m<sup>3</sup>) Breakdown of the cumulative treated amount: Cesium adsorption apparatus (394,720m<sup>3</sup>) 2nd Cesium adsorption apparatus (1,826,880m<sup>3</sup>)

3rd Cesium adsorption apparatus (40,120m<sup>3</sup>) \*6 Breakdown of the used vessels: Cesium adsorption apparatus (779)

2nd Cesium adsorption apparatus (230) 3rd Cesium adsorption apparatus (2)

Chters: Storage container (3420), Treated column (17), Used vessels (221), Filters and so forth (65) \*7 Volume of the Strontium-treated water stored in the welded-type tanks

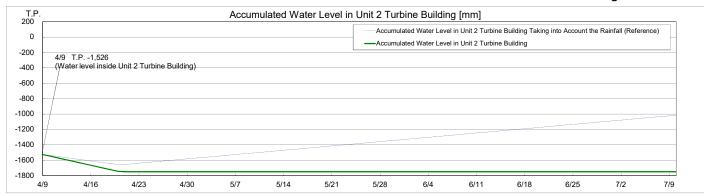
\*8 Volume of the Strontium-treated water remaining in the frange-type tanks \*9 Volume of the treated water stored in the welded-type tanks

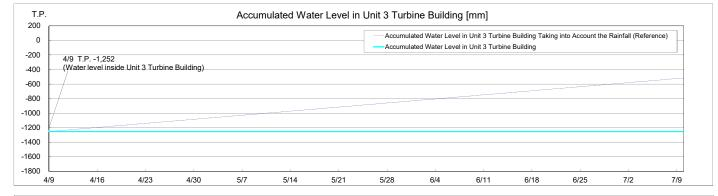
\*10 Volume of the treated water remaining in the frange-type tanks

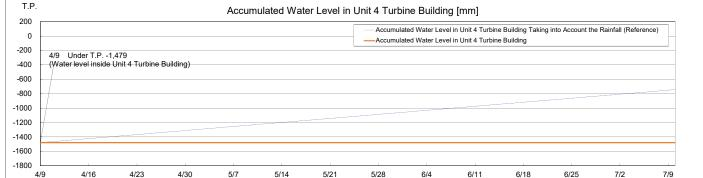
\*11 Volume of the treated water stored in the ALPS sample tanks (frange-type), the additional ALPS temporary storage tanks (welded-type) and the high performance ALPS temporary storage tanks (welded-type)

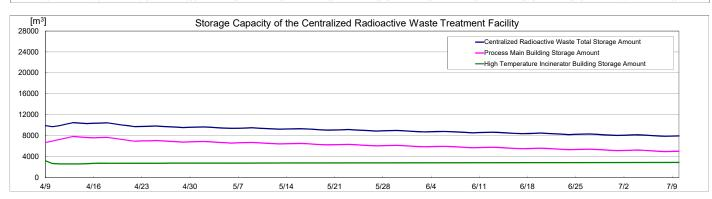
\*12 Volume of the treated water stored in the reuse welded-type tanks which stored strontium-treated water before (These welded-type tanks have been reused from 2019.)

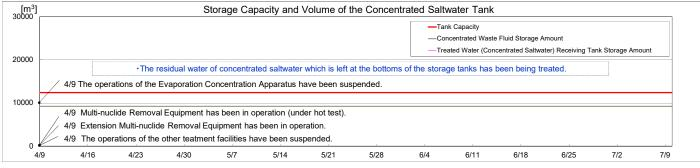
### Simulation Results of Accumulated Water Treatment in Units 1-4 Turbine Buildings











Note
- The amount of water treated through the 2nd Cesium Adsorption Apparatus is estimated to be 780m<sup>3</sup>/d (Subject to change depending on the factors such as the levels of water accumulated in T/Bs.)
- "Accumulated Water Levels in Unit 2, 3 and 4 T/Bs" are simulated water levels in consideration of the change of the water levels caused by recent rainfall, inflow of groundwater, etc.
- "Accumulated Water Levels in Unit 2, 3 and 4 T/Bs Taking into Account the Rainfall" are simulated water levels which are calculated by adding to the accumulated water amounts which are assumed to increase at the
of 8mm a day when the surrounding areas of the Fukushima Dalichi Nuclear Power Station.
- Unit 2 Turbine Building water level is controled by retained water transfer pumps in the Unit 2 reactor building.

- Unit 4 Turbine Building water level is controled by retained water transfer pumps in the Unit 4 turbine building