# Situation of Storage and Treatment of Accumulated Water including Highly Concentrated Radioactive Materials at Fukushima Daiichi Nuclear Power Station (201st Release)

May 15, 2015 Tokyo Electric Power Company

### 1. Introduction

This document is to report the following matters in accordance with the instruction of "Installment of treatment facility and storing facility of water including highly concentrated radioactive materials at Fukushima Daiichi Nuclear Power Station of the Tokyo Electric Power Company (Instruction) "(NISA No. 6, June 8, 2011), dated on June 9, 2011.

## <Instruction>

TEPCO should report to NISA the situation of storing and treatment of the contaminated water in the Power Station and the future forecast based upon the current situation has to be reported to NISA as soon as the treatment facility starts its operation. Also, subsequently, continued report has to be submitted to NISA once a week until the treatment of the accumulated water in the Central Radioactive Waste Treatment Facility is completed.

#### 2. Situation of storing and treatment of accumulated water in the building (actual record)

Stored amounts in each unit building (Units 1 to 4 (including condensers and trenches)) and stored and treated amounts, and other related data in the Accumulated Water Storing Facility as of May 14 are shown in the Attachment -1.

#### 3. Forecast of storing and treatment

#### (1) Short term forecast

Water transfer is planned so that the levels of the accumulated water in Units 1&2 and Units 3&4 building will be maintained around at the level of OP. 3,000, based on the stored amount in the Accumulated Water Storing Facilities and the operating situation of the radioactive material treatment equipment. Water is transferred to the Process Main Building and/or High Temperature Incinerator Building as Accumulated Water Storing Facilities.

Treatment is implemented considering the situation of storage and transfer of Accumulated Water Storing Facilities.

We assume stored amounts in each unit building (Units 1 to 4 (including condenser and trench)), and stored and treated amounts, and other related data in the Accumulated Water Storing Facilities as of May 21, as shown in Attachment -2.

#### (2) Middle term forecast

Regarding accumulated water in Unit 1&2 building and Unit 3&4 building, from the viewpoint of reducing the risks of discharging to the ocean and leaking into the groundwater, it is necessary to keep enough capacity for the accumulated water in the building until its level reaches OP. 4,000 and to keep the accumulated water level lower than the groundwater level. On the other hand, based on the view of limiting inflow of underwater to buildings and reducing the amount of emerged accumulated water, we are planning to transfer accumulated water keeping its level in the building around OP. 3,000 considering water tank capacity.

As for accumulated water of the Process Main Building and the High Temperature Incinerator Building, we are planning to treat the accumulated water considering the situation of construction of middle and low level waste water tanks, the operation factor of the radioactive material treatment instruments and duration for maintenance.

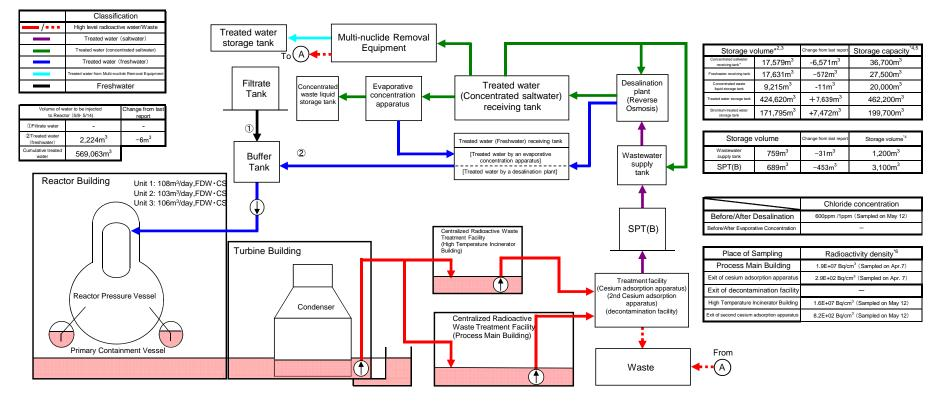
We forecast stored amounts in each unit building (Unit 1 to 4 (including condensers and trenches)), and storing and treatment situations in the Accumulated Water Storing Facilities for the next 3 months, as shown in Attachment -3.

Stored amounts in each building and the water storage equipment are forecasted to be unchanged in case transfer and treatment were implemented as scheduled without rain. However, it would be subject to change depending on the operation factor of the radioactive material treatment instruments and so on.

Also, the water treated at the radioactive material treatment equipment (fresh water and condensed salt water) can be stored in the middle and low level waste water tanks.

END

## Storage and treatment of high level radioactive accumulated water (as of May 14, 2015)



Storage volume	Change from last	Water level in T/B	Storage Facility	Storage volume Change from last report Water le		Water level	Treated volume (5/8 -5/14)	Cumulative treated volume	Waste produced		Change from last report	Storage capacity
Approx. 13,400m <sup>3</sup>	No Change	OP.2,359	Process Main Building	Approx. 16,050m <sup>3</sup>	+160m <sup>3</sup>	OP.4,536	Annew 4.400m <sup>3*7</sup>	Approx. 1,222,520m3	Sludge	597m <sup>3</sup>	No Change	700m <sup>3*4</sup>
Approx. 18,000m <sup>3</sup>	+500m <sup>3</sup>	OP.2,931	High Temperature Incinerator Building	Approx. 4,140m <sup>3</sup>	+910m <sup>3</sup>	OP.2,625	Approx.4,160m <sup>3 7</sup>	•7	Used vessels	2,408 <sup>*8</sup>	+29	6,055
Approx. 18,600m <sup>3</sup>	-700m <sup>3</sup>	OP.2,809	Total	Approx. 20,190m <sup>3</sup>					*1 "Stor	age volume" and "Storage	canacity" in the table do not include	those of the tanks where the removal

Storage volume and storage capacity in the table do not include index of the tables where the removal of contaminated water has been completed (the disposal of residual water is being conducted in the tanks and the like except fo D area and H3 area). The storage capacity as of May 14 is approx.186,700m<sup>3</sup>. Based on the treated amount of concentrated

Lo also in the setund to states), the subrage capacity as or wey in a piption, teo, routin: beset on the treated amount of the residual values is approx. Ta 3300m<sup>2</sup>. The estimated amount of the residual values as of May 7 was, when calculated the same way, approx.17,000m<sup>2</sup>. <sup>1</sup> 2. The figures of the data are treated as a reference, because water levels during water transfer are not stable. <sup>1</sup> 3. The figures of the storage volume do not include those of the following volumes that have accumulated from the bottom of the tarks to the height of to-calified down case (BS), where water guess show 0%: Concentrated as share treated receiving tark (approx.1000m<sup>3</sup>). Freshwater receiving tark (approx. 1000m<sup>3</sup>). Concentrated water large tark (approx.3000m<sup>3</sup>). <sup>1</sup> The figures of the relative to the resting tark (approx.1000m<sup>3</sup>). Concentrated water large tark (approx.3000m<sup>3</sup>).

- 4 The figures of the data show the operational limits.
  5 The figures of "Storage capacity" do not include those of the volumes that have accumulated from the bottom of the tanks to the height of so-called "down scale (DS)," where water gauges show 0%. However, each tank has the capacity that accomdate
- more than the storage volume that accumulates up to the height of "DS." 6 The data shown here are those of Cs-137.
- \*7 Intel treated amount of Cesium adsorption apparatus and 2nd Cesium adsorption apparatus
- \*7 Total treated amount of Cesium adsorption apparatus (m)

   Breakdown of the treated amount: Cesium adsorption apparatus (M, 100m<sup>2</sup>)

   2nd Cesium adsorption apparatus (A, 100m<sup>2</sup>)

   2nd Cesium adsorption apparatus (M, 100m<sup>2</sup>)

   \*8 Breakdown of the used vessels:

   Cesium adsorption apparatus (M, 420m<sup>2</sup>)

   \*8 Breakdown of the used vessels:

   Cesium adsorption apparatus (M, 420m<sup>2</sup>)

   \*2nd Cesium adsorption apparatus (M, 420m<sup>2</sup>)

   \*2nd Cesium adsorption apparatus (M, 420m<sup>2</sup>)

   \*2nd cesium adsorption apparatus (M, 100m<sup>2</sup>)

   \*2nd cesium Cesium adsorption apparatus (M, 100m<sup>2</sup>)

   \*2nd reset column 20, 100e4 vessel (\*21, 5). Filters and so 10nt (54)

Main operations that have been conducted during the period from May 7, 2015 (the previous announcement data) to May 14, 2015] On May 7, water transfer from Unit 2 to the High Temperature Incinerator Building resumed. On May 9, water transfer from Unit 2 to the High Temperature Incinerator Building was suspended.

- On May 11, water transfer from Unit 2 to the High Temperature Incinerator Building resumed, and since then the transfer has continued.
- On May 7, water transfer from Unit 3 to the High Temperature Incinerator Building resumed. On May 9, water transfer from Unit 3 to the High Temperature Incinerator Building was suspended.
- On May 11, water transfer from Unit 3 to the High Temperature Incinerator Building resumed, and since then the transfer has continued.

No Change

Since Apr. 24, Cesium Adsorption Apparatus has been suspended.

Facility Unit 1 Unit 2 Unit 3

Unit 4

Total

Approx. 16,100m<sup>3</sup>

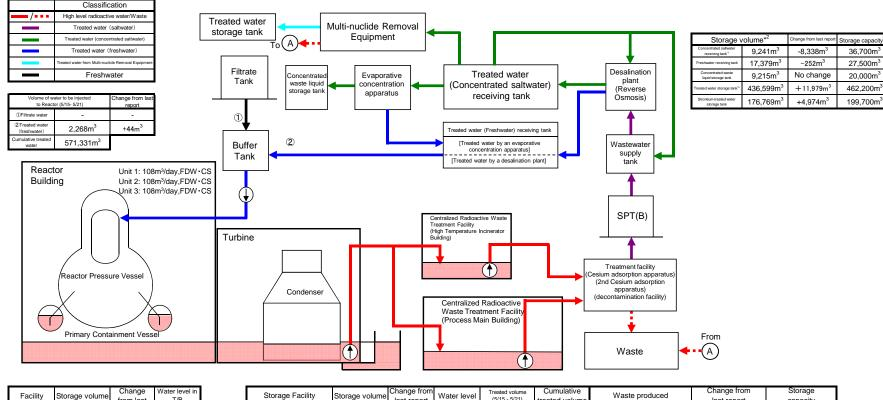
Approx. 66,100m<sup>3</sup>

2nd Cesium Adsorption Apparatus has been operated: the availability factor has been 49.5% (previously assumed: 50%)

On May 12, water transfer from Unit 1 T/B to the Radioactive Waste Treatment Facility at Unit 1 was conducted

OP.2,818

# Storage and treatment of high level radioactive accumulated water (as of May 21, 2015)



Facility	Storage volume	Change	Water level in		Storage Facility	Storage volume	Change from	Water level	Treated volume	Cumulative	Waste produced		Change from	Storage	1
		from last	T/B				last report		(5/15 - 5/21)	treated volume			last report	capacity	
Unit 1	Approx. 13,400m <sup>3</sup>	No Change	OP.2,934		Process Main Building	Approx. 16,170m <sup>3</sup>	+120m <sup>3</sup>	OP.4,571	Approx.5,040m <sup>3*5</sup>	Approx. 1,227,560m3	Sludge	597m <sup>3</sup>	No Change	700m <sup>3*3</sup>	
Unit 2	Approx. 17,900m <sup>3</sup>	-100m <sup>3</sup>	(Unit 2 T/B)		High Temperature Incinerator Building	Approx. 3,890m <sup>3</sup>	-250m <sup>3</sup>	OP.2,419	Approx.5,04011	*5	Used vessels	2,464 <sup>*6</sup>	+56	6,055	
Unit 3	Approx. 18,900m <sup>3</sup>	+300m <sup>3</sup>	OP.2,877		Total	Approx. 20,060m <sup>3</sup>									-
Unit 4	Approx. 16,600m <sup>3</sup>	+500m <sup>3</sup>	(Unit 3 T/B)				-				•1		"Storage capacity" in the table		

[Main operations that are planned to be conducted during the period from May 14, 2015 to May 21, 2015.]

The facility to which water accumulated at Unit 2 has been transferred will be changed from the High Temperature Incinerator Building to Unit 3 T/B.

Water transfer from Unit 2 to Unit 3 T/B is scheduled to be suspended. These operations will be conducted whenever necessary.

Water transfer from Unit 3 to the High Temperature Incinerator Building is scheduled to be suspended. Water transfer from Unit 3 to the High Temperature Incinerator Building is scheduled to resume. These operations will be conducted whenever necessary. Water transfer from Unit 3 to the High Temperature Incinerator Building is scheduled to resume.

The operation of Cesium Adsorption Apparatus will continue to be suspended. The operation of 2nd Cesium Adsorption Apparatus is scheduled (assumed Availability Factor 60%).

Total

Approx. 66,800m<sup>3</sup>

"Storage volume" and "Storage capacity" in the table do not include those of the tanks where the removal of contaminated water has been completed (meaning the disposal of residual water is being conducted.)

\*2 The figures of the storage volume do not include those of the following volumes that have accumulated from the bottom of the tanks to the height of so-called "down scale (DS)," where water gauges show 0%.

\*3 The figures of the data show the operational limits.

- \*4 The figures of "Storage capacity" do not include those of the volumes that have accumulated from the bottom of the tanks to The flightes to storage capacity to for include incise of the volume star have accompanded into the board of the transformer star and the height of so-called 'down stale (DS), "Mere valet gauges show 0%. However, each tank has the capacity that accompany the height of 'DS."
   Total trade amount of Cesium adsorption apparatus and 200 Cesium adsorption apparatus Breakdown of the treated amount: Cesium adsorption apparatus (0%).

Breakdown of the cumulative treated amount: Cesium adsorption apparatus (247,000m<sup>3</sup>) 2nd Cesium adsorption apparatus (244,640m<sup>3</sup>) Breakdown of the used vessels: Cesium adsorption apparatus (618)

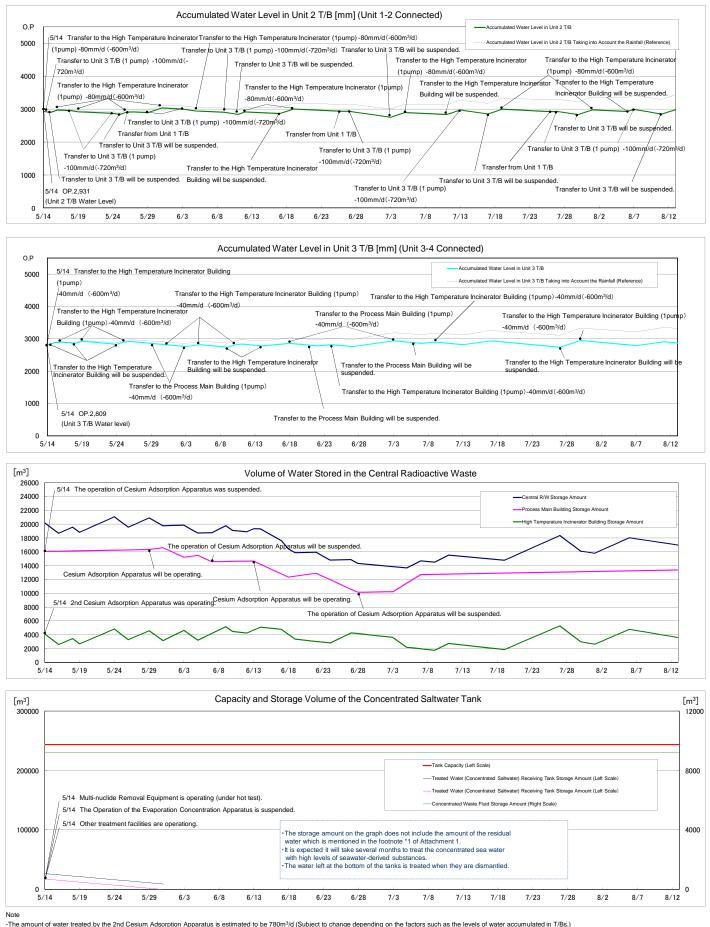
\*5 Breakdown of the used vessels:

2nd cesium acsorption apparatus (616) 2nd cesium Cesium adsorption apparatus (130), Others: Storage container (1,526), Treated column (3) Used vessels (130)

Filters and so forth (57)

## Simulation Results of Accumulated Water Treatment in Unit 1-4 T/B

Attachment-3



- \*Accumulated Water Levels in Unit 2 and 3 T/Bs" are simulated water levels in consideration of the change of the water levels caused by recent rainfall, inflow of groundwater, etc.

in the surrounding areas of the Fukushima Dalichi Nuclear Power Station.

\*Accumulated Water Levels in Unit 2 and 3 T/Bs Taking into Account the Rainfall\* are simulated water levels which are calculated by adding to the accumulated water water amounts which are assumed to increase at the rate of 5mm a day when the surrounding areas of the Fukushima Daiichi Nuclear Power Station have the rainfall equal to the average amount of rain which fell for three months from August to October in 2008 to 2010. - The storage capacity in the graph includes that of the tanks where the removal of contaminated water has been completed (meaning the disposal of residual water is being conducted.)